

2020 – SCOTTISH LEGENDS CARS CHAMPIONSHIP SPORTING & TECHNICAL REGULATIONS

PUBLISHED COPY

1.	SPORTING REGULATIONS - GENERAL	Page 2
1.1	Title & Jurisdiction	Page 2
1.2	Official	Page 2
	Competitor Eligibility	Page 2
	Registration	Page 3
		_
	Championship Events	Page 4
	Scoring	Page 5
1.7	Awards	Page 6
2.	CHAMPIONSHIP EVENT MEETINGS & RACE PROCEDURES	Page 7
2.1	Entries	Page 7
2.2	Briefings	Page 7
2.3	Qualification Practice	Page 7
	Races	Page 8
2.5	Starts	
		Page 9
	Session Red Flag	Page 10
	Pit, Paddock & Pitlane Safety	Page 10
2.8	Race Finishes	Page 10
2.9	Results	Page 11
2.10	Timing Modules	Page 11
	Qualification Races	Page 11
	Operation of Safety Car	Page 11
	Onboard Cameras	Page 12
		•
3.	SPECIFIC CHAMPIONSHIP REGULATIONS	Page 13
4.	SPECIFIC CHAMPIONSHIP PENALTIES	Page 13
5.	TECHNICAL REGULATIONS	Page 15
5.1	Introduction	Page 15
5.2	General Description	Page 15
5.3	Safety Requirements	Page 17
	General Technical Requirements & Exceptions	Page 17
	Chassis	Page 18
	Bodywork	Page 20
		-
	Engine	Page 22
	Suspension	Page 30
	Transmission	Page 32
5.10	Electrics	Page 33
5.11	Brakes	Page 34
5.12	Wheels/Steering	Page 35
	Tyres	Page 36
	Weights	Page 36
	Fuel Tank/Fuel	Page 36
	Silencing	Page 37
	Numbers and Championship Decals	Page 38
6.	APPENDICES	Page 39
6.1	Race Organising Clubs & Contacts	Page 39
6.2	Commercial Undertakings	Page 39
	Trade Support Vehicle Decals & Overall Patches	Page 40
	Promotional Activities	Page 40
	Parts List & Diagrams	Page 41
	REGISTRATION FORM	Page 55
		Page 56
αu	Motorsport UK Technical Exemption	Page 56

1. SPORTING REGULATIONS – GENERAL

1.1 TITLE & JURISDICTION:

The Scottish Legends Cars Championship is organised and administered by the Scottish Motor Racing Club (SMRC) in accordance with the Motorsport UK General Regulations (incorporating the provisions of the International Sporting Code of the FIA) and these Championship Regulations

Motorsport UK Championship Permit No. CH2020/R115 Race Status: Interclub Motorsport UK Championship Grade: D

- 1.2 **OFFICIALS:** (see appendix for contact information)
- 1.2.1 Co-ordinator: Kevin Pick

Deputy Co-ordinator: Steve Burns

1.2.2 Licensed Eligibility Scrutineer: Gordon Hay

Deputy Licenced Eligibility Scrutineers: Stuart Cant

1.2.3 Championship Stewards: Will be comprised of a panel of any three of the following: Sandy Denham, Douglas Lamb, Hugh McCaig, Gareth Davies Championship Stewards

(G)2.7. Championship Stewards may only adjudicate on any disputes, irregularities or appeals arising from the approved Championship regulations.

(G)2.7.1. Championship Stewards are also empowered to consider any request from the Championship co-ordinator to penalise any Competitor for any breach of Championship regulations after holding a formal hearing to impose a penalty in accordance with C.2.1.1 (subject to the rights of appeal provided for in Section C).

(W) 2.2.1. The Championship Stewards can only adjudicate upon any disputes, irregularities or appeals arising from the approved Championship Regulations. They are also empowered to consider any request from the Championship Co-ordinator to penalise any Competitor for breach of Championship Regulations and, after holding a formal hearing, to impose a penalty in accordance with C.2.1, subject to the rights of appeal to the MSC provided in Section C.

1.3 **COMPETITOR ELIGIBILITY:**

1.3.1 Entrants must:

- (a) be fully paid up valid RACING membership card holding members of the Scottish Motor Racing Club and
- (b) be Registered for the Championship and
- (c) be in possession of a valid Motorsport UK Entrants Licences.

1.3.2 Drivers and Entrant/Drivers must:

- (a) Be current RACING Members of the Scottish Motor Racing Club and
- (b) be Registered for the Championship and
- (c) be in possession of valid Competition (Racing) <u>Interclub</u> status licence, as a minimum
- (d) Or be in possession of the highest grade of national Race licence or valid FIA International Licence, together with their ASN's written consent ((H)25.2. and FIA ISC Article 2.3.7.b applies)
- (e) If participation in the Championship requires absence from education a driver, in full time school education is required to have the approval of their head teacher and a letter stating such approval from their school in order to fulfil registration for the Championship. A driver shall not take time out of their education to participate in motor sport without the prior written approval of their education establishment.

- 1.3.3 All necessary documentation must be presented for checking at all rounds when signing-on.
- Guests must be current RACING membership card holding members of the SMRC or a Motorsport UK recognised club and in possession of a valid Competition (Racing) Interclub status licence, as a minimum.
- 1.3.5 There will be separate classifications and awards for Overall and Rookies categories, both per event and at the year-end.
- 1.3.6 Rookies are defined as competitors in their first season of Legends Cars Racing.

1.4 **REGISTRATION:**

1.4.1 All competitors must register for the championship by returning the Registration Form with the Registration Fee to the Co-ordinator prior to the Final Closing date for the first round being entered, <u>but before 31st August</u>. Registration is by invitation from the SMRC. Drivers may race more than one car, the registration fee is for the driver. Acceptance or rejection of registration is entirely at the discretion of the organisers (SMRC).

Rookies (newcomers) and Teams must indicate on the registration form that they are entering one of these classes.

- 1.4.2 The Registration Fee is £100 (one hundred pounds) Made payable to: SMRC.
- 1.4.3 Registration numbers will be the permanent Competition numbers for the Championship.
- 1.4.4 Non registered Drivers may only enter two Knockhill meetings and any events not held at Knockhill as stated in 1.6.5 as a non points scoring guest. Guest cars must comply with the regulations and start the races on the grid according to their qualifying time after practice or where the grid draw places them, if they have raced Legends Cars previously, if not they must start at the back of the grid with the Rookies, unless officials indicate otherwise. Guests are ignored for points scoring. They must comply with general safety regulations and these technical regulations. Drivers registered for the championship cannot enter as guests.
- 1.4.5 Championship Categories:

 This Championship has two points scoring categorie

This Championship has two points scoring categories, 'Individual' and 'Team'. Points cannot be awarded retrospectively.

- 1.4.5.1 By entering and registering for the Championship drivers are automatically an 'Individual' competitor; the driver will be issued with a race number which they must display upon whichever car they are driving irrespective of whether the car is selfowned, hired or borrowed.
- 1.4.5.2 Drivers electing to compete as a 'Team' must each register as per the conditions in 1.4.1 making it clear that it is a team registration. Racing as a team means that two or more drivers must share one car and it will be the 'car' that carries the race number. Drivers entering as a Team will not eligible for individual driver awards in the Championship. Each driver must enter the round they drive in.

If a team entry fails to fulfil the criteria of a minimum of 2 drivers racing one car by the end of the season, then the driver is removed from the team class and joins the individual class, with a penalty of 400 points.

The registered vehicle must be used.

The car cannot be substituted unless it is proven to be a write off (damaged beyond repair) and with the permission of the Championship Co-ordinator and / or Eligibility Scrutineer.

The substitute vehicle must be scrutineered separately before use in any race or qualifying session.

- 1.4.5.3 All points and any penalties will be awarded to that 'car' and shared, in effect, by all the drivers within the team. Any driver within the team who is classified as a Newcomer or 'Rookie' shall be subject to the provisions of novice stature (1.4.6) and shall be eligible for Driver Class awards. Teams will only be allowed to enter one driver in each round.
- 1.4.5.4 A driver must compete as either 'Individual' or as a 'Team' member or Guest. Drivers cannot enter these classes at the same time. They may switch from one category (Individual or Team) to the other at any point providing that notification of the change has been given to the Championship Co-ordinator, in writing, at least 10 days before it takes effect. Points gained as an 'individual' cannot be transferred to a 'team' or vice versa.
- 1.4.6 New Driver Class (Rookies):

All drivers entering their first race in a Legends Car competitively shall be classified as a 'Rookie' for that season and must start at the back of the grid for the first six (6) races. Rookies must also indicate their Rookie (Newcomer) status on the Registration Form in these Regulations and on the entry form for each meeting. Any driver who starts a round of the Championship as a rookie will remain a Rookie until the completion of that round ie. all 3 races.

1.4.7 Gentleman / Lady Driver grid starts:

These are drivers electing to start from the back 1/3rd of the grid during a Championship round. Drivers in this category start after the registered championship contenders but ahead of Rookies with less than 6 starts and guests. They must indicate this preference on the entry form. This will be possible for rounds with grids drawn by ballot, but only for Heat 1 with rounds using the alternative timed grid allocation method.

1.5 **CHAMPIONSHIP EVENTS / ROUNDS:**

The Championship will be contested over 8 Rounds as follows:

Date:	Circuit / Venue:	Round:	Organising Club:
5 th April 2020	Knockhill Clockwise	1	SMRC
3 rd May 2020	Knockhill Clockwise	2	SMRC
6 th /7 th June 2020	Croft	3,4	SMRC
4 th /5 th July 2020	Knockhill Clockwise	5	SMRC
26 th July 2020	Knockhill Anti-Clockwise	6	SMRC
	Knockhill Clockwise	7	SMRC
11 th October 2020	Knockhill Clockwise	8	SMRC

Each round is 3 races: Heat 1, Heat 2 & Final.

1.6 **SCORING:**

1.6.1 Points will be awarded to Competitors listed as classified finishers in the Final Results per race as follows:

1 st	200 points	10 th	100
2 nd	185	11 th	90
3 rd	170	12 th	80
4 th	160	13 th	70
5 th	150	14 th	60
6 th	140	15 th	50
7 th	130	16 th	40
8 th	120	17 th	30
9 th	110	18 th	20

All other classified finishers will receive 10 points and all other starters who are non-finishers 5 points, unless they were disqualified. Drivers entering as 'Guest' drivers do not score any points, but are eligible for trophies in individual rounds

- 1.6.2 The totals from all qualifying events will determine final championship points and positions, unless Motorsport UK Regulation C.3.5.1 penalties have been applied. Three races make up each championship round. The three races will consist of 2 heats (6, 7 or 8 laps at Knockhill) and a final (8 or 10 laps at Knockhill). Race distances at other circuits will be on the entry form and confirmed in the SRs. Grid positions in heat 1 should be determined by ballot drawn by the Championship Coordinator or a nominee. Heat 2 the grid is reversed. The final has the lowest scoring cars of races 1 and 2 on pole and the highest at the back of the grid, ahead of any rookies and gentlemen/lady drivers electing to start by choice in the rear of the grid.
- 1.6.2.1 Drivers electing to start in the final 1/3rd of the grid must notify the Championship Coordinator of their decision prior to that meeting commencing. By doing so they will start after the main Championship drivers and ahead of any Guest who is a Rookie and Rookie drivers (who have raced in less than 6 Legends Cars races), unless they are also a Rookie, when they will start in their allocated grid slot.
- 1.6.2.2 Championship points and awards will be scored as per 1.6.1 above. In the event of a tie at any Championship Event, Championship points will be divided equally between the tied places; however, a tie break system, outlined below, will be employed on the day to determine the trophy positions of competitors who tie within the top three positions. This will be as follows:-
- 1.6.2.3 The system, in the first place, will be based on the number of cars that each competitor has overtaken in both races. The drivers classified finish position will be subtracted from their balloted grid position to give a figure for their 'improvement' in each race. (i.e. if a competitor started 11^{th} on the grid and finished 3^{rd} their 'improvement' would be 11 3 = 8). The competitor with the highest 'improvement' factor across both races, when added together, would be the winner of the tie break for trophy purposes only.
- 1.6.2.4 If the situation is still tied after his calculation then, for the second tie break, the competitor with the highest finishing position in their first race would win the trophy for the tied position. If the position is still tied then the highest position in the second race would be the determining factor.
- 1.6.2.5 If the position is still tied, then the highest position in the race that the competitors raced together will be the final determining factor.

- 1.6.2.6 NB: The system outlined above is solely for determining the trophy positions on the day and does not affect the award of overall Championship points for that day.
- 1.6.3 Ties shall be resolved using the formula in (W)1.3.4. in the current Motorsport UK Yearbook.
- 1.6.4 Where the race distance has been reduced (2.6) it shall still count as a full points scoring round.

1.6.5 <u>Deleted.</u>

1.7 **AWARDS**:

1.7.1 All awards are to be provided by the SMRC.

1.7.2 Per Round:

Trophies to Winner, 2nd & 3rd.

Gentleman / Lady Driver of the Day (drivers electing to start from the back 1/3rd of the grid during a championship round).

1.7.3 Championship:

Trophies to the Overall Championship Winner, 2nd & 3rd place drivers Newcomer (Rookie) Award (Drivers in their first season of Legends Cars racing) Team Championship (provided there are at least 3 team entries).

1.7.3.1 Bonuses:

The Organisers reserve the right to arrange and introduce additional bonus awards during the championship.

1.7.4 Presentations:

Awards will be presented at the end of each event, and/or at the end of the Championship at the designated presentation ceremony. All drivers taking part in podium presentations must be wearing racing suits. Failure to attend any prize giving ceremony may result in forfeiture of awards.

1.7.5 Entertainment Tax Liability.

Prize money and Bonuses shall be posted to the Entrants within 7 days of the results being declared final after each Event.

In accordance with current government legislation, the Organisers of each round are legally obliged to withhold tax at the basic rate on all payments to non-UK resident sportsmen/women and account to HMRC using form FEU1, the quarterly return of payments made to non- resident entertainers and sportsmen/women.

That is, those persons who do not have a normal permanent residence in the UK. The UK does not include the Isle of Man, Channel Islands or Eire. This means that, as the organiser, the SMRC is required to deduct tax at the current rate applicable from any such payments they may make to non-UK residents.

Under certain circumstances, it may be possible for competitors to enter into an agreement with the Inland Revenue to limit the tax withheld. Any application for such an arrangement must be made in writing and not later than 30 days before the payment is due.

For further information contact:- HMRC Personal Tax International, Foreign Entertainers Unit, St John's House, Merton Road, Liverpool L75 1BB. Tel: 0151 472 6488 F 0151 472 6483.

1.7.6 Title to all Trophies:

If Provisional Results or Championship Tables are revised after any presentations and these revisions affect the distribution of awards the Competitors concerned must return them to the organisers in good condition within 7 days.

2. CHAMPIONSHIP EVENT MEETINGS & RACE PROCEDURES

2.1 **ENTRIES**:

- 2.1.1 Competitors are responsible for sending in correct and complete entries with the correct entry fee prior to the closing date for entries before each event.
- 2.1.2 Incorrect or incomplete entries (Including Driver to be Nominated Entries) are to be held in abeyance until they are complete and correct and the date of receipt for acceptance of entry purposes shall be the date on which the Meeting Organiser receives the missing or corrected information or fee.
- 2.1.3 Any withdrawal of Entry or Driver/Car changes made after acceptance of any entry must be notified to the Meeting Organisers in writing. D25.1.12. applies.
- 2.1.4 The Entry Fee for each event shall be specified in the SRs and on the entry form.
- 2.1.5 Entries will be accepted on a first come first served basis up to the maximum number permitted to race on the Motorsport UK Track Licence for the event in question. No reserves will be accepted.

2.2 **BRIEFINGS**:

Organisers should notify Competitors of the times and locations for all briefings in the Final Instructions for the meetings. Competitors must attend all briefings.

2.3 **QUALIFICATION PRACTICE:**

- 2.3.1 Should any Practice session be disrupted the Clerk of the Course shall not be obliged to resume or re-run the session; the decision of the Clerk of the Course shall be final.
- 2.3.2 Each driver shall complete a minimum of 3 laps in the car to be raced, and in the correct session, in order to qualify and assume his or her balloted grid position. Where a driver fails to qualify in the correct session, he or she will need to satisfy the Clerk of the Course that the requirements of Q4.5 are met and will start from the back of the grid for the race in whichever race their balloted grid position is nearest to the front. Should the Clerk of the Course and/or the Stewards of the Meeting deem that this subsequently creates a gap or gaps on the grid that may compromise the safety of the race start, he/she/they may order that all cars assume their balloted grid position by reason of force majeure. In such cases, this decision would apply for all races within a Championship round.

- 2.3.3 The Clerk of the Course and/or the Stewards of the Meeting shall have the right to exclude any driver whose driving is considered to be unsatisfactory as per Motorsport UK General Regulation Q.4.5.3 or may instruct the driver to start from the pit lane for the first race. The situation may be reviewed in respect of the start position of the second race. If the competitor has incurred an infringement in familiarisation or practice, or their pace was not of the required standard, the Clerk of the Course and/or Stewards of the meeting may instruct the driver to start from the pit lane for all races.
- 2.3.4 GRID DRAWN BY BALLOT Practice times set will not count towards the starting grid position. These will be determined by a blind draw prior to the first race. Competitors will be notified of their grid standing by means of a bulletin posted on the official notice board. In all races there are certain competitors who start after the main grid. These are drivers electing to start as gentleman / lady drivers, then rookies with less than 6 starts and finally guests who start at the back of all grids.
- 2.3.4.1 ALTERNATIVE TIMED GRID To be used only if a grid drawn by ballot is not available. Grid based on practise / familiarisation times for Heat 1, with top 10 classified finishers in Heat 1 in a reversed grid in Heat 2 (10th placed finisher on pole, 9th placed in 2nd etc.) and top 10 classified finishers in Heat 2 in a reversed grid for the final. Only one method of grid determination will be used per round. Competitors will be notified of their grid standing by means of a bulletin posted on the official notice board.
- 2.3.5 The grid for the final races will be determined from the aggregate result (points scored) of the qualification races, with the lowest points at the front and the highest at the back of the grid. Where this process results in tied scores the grid position will be resolved by reference to the fastest lap set in the Heats. In every race the Rookies (Newcomers Class) and Guests will form up behind the last driver except where that driver is at the back of the grid as a penalty.
- 2.3.8 Registered competitors are not permitted to practice in a Legends Car at any specific circuit hosting a round of the Championship for a period of 7 days prior to the date of the Championship Round, except for official pre-event practice or PR sessions organised by the Organising Club / Circuit. The exception is where the circuit is being used in a different configuration or a different direction to that of the race, or for a corporate / promotional / race school / non championship event. Competitors should contact Championship Co-ordinator to advise him / her of the on track activity.

2.4 **RACES**:

Should any race be disrupted the Clerk of the Course shall not be obliged to resume or rerun the race ((Q)5.4.) (1.6.4. above applies).

2.4.1 The standard minimum scheduled distance shall be no less than 5 laps (specified as a number of whole laps) but should any race distance be reduced at the discretion of the Clerk of the Course or Stewards of the Meeting it shall still count as full points scoring round. Each round of the Championship run at a Knockhill meeting should consist of 3 races, these being two 5, 6, 7 or 8 lap heats and an 8 or 10 lap final. The Event Organisers may amend this. Each round of the Championship not run at Knockhill should consist of 3 races, distance to be confirmed on entry form/final instructions (expected to be 2 x 6 lap heats and an 8 lap final).

2.5 **STARTS**:

All cars should be in the Assembly Area 10 minutes prior to their race, thus allowing cars to be positioned in their respective place on the dummy grid. At the point that the cars are released on to the grid any competitor who is not ready may be required to start from the pit lane in accordance with 2.5.3.

- 2.5.1 Cars will leave the Assembly Area behind the Leading Car to start their rolling lap(s). The exact procedure will be outlined in the Drivers Briefing for each event.
- 2.5.2 Towards the end of the Rolling Lap(s) the Leading Car will leave the circuit after extinguishing its roof lights indicating a start is imminent. The grid will continue at a similar speed on the approach to the start line. Cars must maintain the speed set by the Leading Car prior to it accelerating away to leave the circuit. Any visible increase in speed of the front row of the grid prior to the red light being extinguished will be deemed to be an infringement and may result in a time penalty being applied. The same penalty may apply to any car breaking rank/formation before passing the startline. Any car creating an unnecessary gap between itself and the car in front on a race start (or re-start) may be deemed to be out of position and given a time penalty. The start may be aborted by the Clerk of the Course after the Leading Car has pulled off the circuit in accordance with 2.5.6.
- 2.5.3 Any drivers unable to start the Green Flag/Formation lap within 30 seconds of the Leading Car starting the rolling lap(s) will be allowed to start from the pit exit after the last car to take the start has passed the exit point.
- 2.5.4 Any driver unable to maintain grid positions on the Green Flag Lap, to the extent that ALL other cars are ahead of them, may complete the Green Flag lap but MUST remain at the rear of the last row of the grid
- 2.5.5 In the event of any starting lights failure the Starter will revert to use of the National Flag.

2.5.6 Aborted Start:

If the start is aborted prior to the Leading Car pulling off, the Leading Car will not extinguish his roof lights and will continue to lead the field around the circuit for an additional lap and a new start will be attempted. The race will not start until the Leading Car pulls off of the circuit, the signal to start will not be given, and the start lights may remain at red.

If the start is aborted after the Leading Car has pulled off the circuit, the signal to start will not be given, the start lights will remain at red and all cars should exercise extreme caution and return slowly round the circuit maintaining their original grid positions and stopping on the grid. The race start procedure will then be repeated from the showing of the one-minute board indicating that the green flag/formation lap is imminent. At the discretion of the Clerk of the Course, the race distance may be reduced accordingly.

2.5.7 Excessive weaving to warm-up tyres - using more than 50% of the track width, and falling back in order to accelerate and practice starts - is prohibited.

2.6 **SESSION RED FLAG**:

Should the need arise to stop any race or practice, RED LIGHTS will be switched on at the Startline and RED FLAGS will be displayed at the Startline and at all Marshals Signalling Points around the Circuit.

This is the signal for all drivers to cease circulating at racing speeds, to slow to a safe and reasonable pace and to return to the pit lane, during practice, and to the starting grid area, during a race, unless otherwise directed by officials.

2.7 PITS, PADDOCK & PIT LANE SAFETY:

2.7.1 Pits & Paddock:

Competitors must ensure that the Motorsport UK, Circuit Management and Organising Club Safety Regulations are complied with at all times.

2.7.2 Pitlane:

The outer lane or lanes are to be kept unobstructed to allow safe passage of cars at all times. The onus shall be on all Drivers to take all due care and respect the pit lane speed limits.

2.7.3 Refuelling:

May only be carried out in accordance with the Motorsport UK General Regulations, the Organising Club Regulations, Circuit Management Regulations and the SRs or Final Instructions issued for each Circuit/Meeting.

2.7.4 Speed Limit:

Pit Lane Speed Limit will be 60kph.

2.8 **RACE FINISHES**:

After taking the Chequered Flag drivers are required to:

- I. progressively and safely slow down
- II. remain behind any competitors ahead of them.
- III. return to the Pit Lane Entrance/Paddock Entrance as instructed.
- IV. comply with any directions given by Marshals or Officials
- V. keep their helmets on and harnesses done up while on the circuit or in the pitlane.
- 2.8.1 PARC FERME After each qualifying / familiarisation session race the vehicles must be presented directly for scrutineering. Any area deemed necessary by the Championship Eligibility Scrutineer or nominated representative will be subject to Parc Ferme conditions with no exceptions. This will include the track from the Finish Line to the scrutineering area; the waiting area in front as well as the trackfrom the scrutineering area to Parc Ferme, but all areas may be used as necessary. Any car finishing a race under its own power that does not report through Parc Fermé will be classed as DNF for that race, irrespective of its actual finishing place on the track.
- 2.8.2 Public and team personnel must not enter Parc Ferme unless invited by the Championship Eligibility Scrutineer or nominated representative. Should unauthorized team personnel be present in these areas, the breach will be reported to the Clerk of the course who may impose penalties as appropriate. This restriction will also apply when team facilities are utilised as the nominated Parc Ferme area.

- 2.8.3 If blowers are required to cool the engines they are to be passed to the driver who will attach it to the car. Cars must remain in the designated Parc Ferme until formally released by the Championship Eligibility Scrutineer, or nominated representative. The Eligibility Scrutineer may allow x 1 team member to enter Parc Ferme.
- 2.8.4 In the event that the Championship Eligibility Scrutineer requires a competitor to strip or remove a part from a competitors vehicle then only one team personal member of the team may undertake the work, the driver may be present as well. If additional team personnel are required this will be at the discretion of the Eligibility Scrutineer.

2.9 **RESULTS:**

All Practice Timesheets, Grids, Race Results are to be deemed Provisional until all vehicles are released by Scrutineers after Post Practice/Race Scrutineering and/or after completion of any Judicial or Technical Procedures. (Motorsport UK regulation (D)26.3.)

2.10 **TIMING MODULES**:

- 2.10.1 Timing at all events will be by Electronic Competitor Identification Modules (Transponders) and Light Beam Timing Systems operated by Motorsport UK Licensed Timekeepers (GR Q12.2).
- 2.10.2 Each competitor is responsible for having their vehicle fitted with a working vehicle identification module (transponder) and for submitting the Identification Number of that module on their Entry Form. Failure to do so can lead to a competitor being excluded from any practice and race results. When one car is double entered, each competitor must fit and register on their Entry Form their individual Transponder Identification Number.
- 2.10.3 The nationally required transponder is a MyLaps X2 Car transponder. Previous iterations which are acceptable are a Mylaps Tranx260 unit or a MyLaps Car personal transponder. The Direct Powered options are recommended as the rechargeable units have a limited battery life.
- 2.10.4 To assist new competitors in Motorsport a transponder may be hired from SMART Timing for their first event only (at Knockhill). All other competitors are responsible for procuring and fitting a transponder and recording its Identification Number on the Entry Form.
- 2.10.5 Information and advice on approved types of transponders, sources of supply and the required location and fitting of transponders for each class of car are available to competitors and/or entrants from the Championship Co-ordinator or SMART Timekeeping (01896-750189).

2.11 QUALIFICATION RACES:

If any event is oversubscribed the Organising Club may at their discretion run Qualification Races. The organisers will notify competitors in Final Instructions or by means of a bulletin on race day.

2.12 **OPERATION OF SAFETY CAR:**

2.12.1 The Safety Car will be brought into operation and run in accordance with Section Q, Appendix 2 of the Motorsport UK General Regulations, but subject to the following variations:

- 2.12.2 At Knockhill, the Safety Car will be located in the Tri-Oval and it will normally join and exit the circuit immediately after the exit from the Hairpin. If this location is to be varied at Knockhill, specific written instructions and verbal briefings will be issued detailing the exact location to be used.
- 2.12.3 At circuits other than Knockhill, the Safety Car (if used) will normally join and exit the circuit from the Pitlane or as specified in the Organiser's Supplementary Regulations or Final Instructions.
- 2.12.4 At Knockhill, the Safety Car will not join the circuit until a Safety Car board and waved yellow flag have been displayed at the Hairpin-In flag point.
- 2.12.5 The first three laps completed during the Safety Car intervention at Knockhill meetings will be added to the race distance. Example, a 9 lap race with 3 safety car laps will become a 12 lap race. Any safety car laps above 3 laps will count as race laps.

2.13 ONBOARD CAMERAS:

- 2.13.1 All competitors are required to carry an on board camera for the primary purpose of safety. Footage from the cameras may be used where there is an incident which is subsequently brought before the Clerk of the Course for investigation. Footage should be retained until such time as the results are declared final. The decision to review any such video footage is as the discretion of the Clerk of the Course, the Stewards of the Meeting or the Championship Stewards. Championship organisers may refer competitors to officials.
- 2.13.2 It is the competitor's sole responsibility to ensure safe installation and effective operation of the camera equipment. At all times cameras must be fitted in accordance with Motorsport UK Regulations and be approved by the Chief Scrutineer in accordance with J.5.21. Only cameras installed by the official TV company on race day are exempt from pre event scrutineering.
- 2.13.3 Cameras must be mounted in a central to left position with the steering wheel and front windscreen in clear view. This forms part of the pre-event scrutineering check.
- In the event that no data is available on request (other than due to a proven defect with the equipment) sanctions may be applied, which can include but are not limited to a points deduction of 200 points per offence for the Championship and all classes the competitor is registered for, even when this results in a negative score and / or a fine of up to £500. The burden of proof to establish the cause of such failure will lie with the competitor. The Clerk of the Course shall confirm the Championship punishment and may add further punishment. The Organisers may also seek further disciplinary action by referring a driver to the Championship Stewards. Should a competitor be a persistent offender the Organisers may refer them to the Championship Stewards for further disciplinary action.

3. SPECIFIC CHAMPIONSHIP REGULATIONS:

3.1 RACECEIVER:

This is an in car one way radio system which allows officials to warn drivers of on track hazards. They are mandatory for all competitors at SMRC Knockhill meetings. They may be purchased from the SMRC; contact the Championship Co-ordinator for details. Drivers may also hire them from the SMRC but stocks will be limited. Races not held at Knockhill or organised by other clubs may not use RACECIVER; this will be confirmed in instructions to competitors from the Event Organisers. RACECEIVERS must be in good working order and be able to receive communication from the officials. Motorsport UK General Regulation Q8.1.10 applies. Any driver not wearing a working RACECEIVER in either practice or race will not be allowed to take up their start position until rectified (they may start from pit lane once the RACECEIVER is working if they have run out of time to take up their rightful position). Officials may cancel the use of the RACECEIVER for any practise or race, competitors will be informed by bulletin, or by the Co-ordinator or nominee.

3.2 Each competitor must present their engine passport at Scrutineering.

4. SPECIFIC CHAMPIONSHIP PENALTIES:

In accordance with Section C of the current Motorsport UK Yearbook.

Driving Standards – if a competitors driving standard falls below a reasonable standard the officials and / or Co-ordinator (or the deputy) may report the competitor to the Championship Stewards who will consider further action.

- 4.1 Infringements of Technical Regulations:
- 4.1.1 Arising from post practice Scrutineering or Judical Action:
 Minimum Penalty: The provisions of Motorsport UK Regulations: C3.3.
- 4.1.2 Arising from post race Scrutineering or Judicial Action:
 Minimum Penalty: The provisions of Motorsport UK Regulations: C3.5.1 (a) and (b).

For infringements deemed to be of a more serious nature the Clerk of the Course will invoke the provisions of Regulation C3.5.1 (c) and report the matter to the Championship Stewards for the consideration of the imposition of further penalties (4.2) which may but are not limited to all championship points earned during the season up to the time of the infringement being forfeit.

4.2 Additional specific championship penalties:

If competitors are found to be breaking Regulations, the Championship Coordinator may pass information over to the Championship Stewards for the consideration of the imposition of further penalties. The penalties will include but are not limited to, points deductions, fines, exclusion from a meeting and refusal of entries for future events.

Any offence of "Driving in a manner incompatible with general safety or departing from the standard of a reasonably competent driver" (see Motorsport UK GR. C.1.1.5) will result in 200 points being deducted from the Championship table even if this results in a minus total – along with any Motorsport UK penalty issued.

Should two separate offences be committed, then all points shall be forfeited for that whole event, irrespective of the timing of the offence committed at that event. Where a "double header" event takes place at the same venue over a weekend and is conducted as two separate race days then this regulation shall only apply to each day individually.

Grid Position – after a penalty whereby a driver receives a driving or technical penalty that driver will start from the pit lane for the remaining races in which he/she competes during the event therefore not gaining an advantage.

Additionally any driver penalised with the imposition of licence penalty points (Motorsport UK GR. 2.1.7) will have Championship points deducted (even if this results in a minus total) on the following scale;

- 2 licence penalty points = 50 Championship point deduction
- 3 licence penalty points = 100 Championship point deduction
- 4 licence penalty points = 200 Championship point deduction
- 6 licence penalty points = 300 Championship point deduction

As per current Motorsport UK Judicial Procedure Regulations competitors who are excluded from results for sporting infringements may not use that round as a discarded round for championship purposes.

4.3 DRIVING STANDARDS

In the event of a Registered Competitor's driving standards falling below the standards considered to be appropriate to the Championship, the Championship Co-ordinator (or the Deputy), SMRC Driving Standards Advisor and/or Clerk of the Course will consider any incident or occurrence. As a result of their consideration if (a) a breach of driving standards and/or (b) behaviour either on or off the track such as to bring the Club or the Series into disrepute and/or (c) any other breach of these Regulations, the Clerk of the Course may take any action as prescribed in the Motorsport UK Regulations. In addition to any such action, the Championship Co-ordinator may issue a Championship 'Yellow Card' warning to any competitor for action or driving deemed to be detrimental to other participants and/or the interests of the Championship.

If a competitor is issued with a 'Yellow Card' they will be placed under observation by the Clerk of the Course at the following two events in which they take part. If any competitor receives more than two 'Yellow Cards' that competitor may be subject to any of the following:

- (a) Suspension of Racing Membership of the SMRC thus making the competitor ineligible for the Championship under 1.3.2. The period of the suspension will be notified to the competitor in writing and may cover one or more subsequent rounds of the Championship.
- (b) Be required to satisfactorily complete a course specially devised by the SMRC in conjunction with the SMRC Motorsport UK qualified Driver Coaches. The course will be at the competitor's expense.

'Yellow Cards' are cumulative and are cancelled at the end of the season.

5. TECHNICAL REGULATIONS:

5.1 **INTRODUCTION:**

The following Technical Regulations are set out in accordance with the Motorsport UK specified format and it should be clearly understood that if the following texts do not clearly specify that you can do it you should work on the principle that you cannot. No Legends Cars parts supplied by SMRC / 600 Racing may be modified in any away without written permission from the Eligibility Scrutineer, which will be communicated to all registered competitors by means of a Technical Bulletin. Competitors registering or racing in the Championship will be deemed to have full knowledge of these regulations, and to have accepted the same in full.

The Organisers reserve the right to place identification labels/marking on controlled parts to ensure these parts have been purchased through 600 Racing / Handy Distribution / SMRC approved supplier; existing controlled parts on cars and any spares held by drivers or teams may also be labelled/marked. Once parts have been labelled/marked any unlabelled/unmarked parts will be deemed to be illegal. All labels and security stickers must remain in original form – do not paint over. Controlled parts should carry a security sticker and are listed in Appendix 6.5. All new & controlled parts on this list fitted must carry a 600 Racing security sticker. It is the responsibility of the driver to make sure security stickers are in place.

5.2 **GENERAL DESCRIPTION:**

The Scottish Legends Cars Championship is for competitors participating in a Legends racing car supplied by 600 Racing or a 600 Racing/SMRC authorised dealer. Cars under second or subsequent ownership will be eligible providing they were first supplied by 600 Racing or an authorised dealer. They will also be eligible for other events in the UK and Europe providing that the event has been officially sanctioned for Legend Cars by 600 Racing and they conform to that Championships regulations. The Organisers reserve the right to request that the Eligibility Scrutineer carry out spot checks at any time during a race meeting. The spot check can include the removal, and temporary substitution by SMRC / 600 Racing, of the part for testing. This will be done subject only to the fact that such spot checks by themselves shall not affect the drivers/entrants ability to take part in the races.

The Eligibility Scrutineer can demand a competitor to submit their engine, gearbox, complete car or part thereof for stripping, examination or testing at a nominated time and location decided by the Eligibility Scrutineer. The parts may be sealed until the examination and may be either:

- a) Given direct to a specialist (if present at the track) for inspection at the nominated time.
- b) Retained by the Eligibility Scrutineer for inspection at the nominated time.
- c) Have the component transported (at the competitors cost) to the specialist by the nominated time with the seals intact.

The competitor can be present whilst the Eligibility Scrutineer carries out the examination. The car or any parts thereof may be removed or retained for further testing or examination.

The Organisers reserve the right to use any SMRC engine builder as the nominated specialist. This specialist will provide any assistance necessary for the Eligibility Scrutineer to carry out the checks. Prior to the engines inspection and after examination by the Eligibility Scrutineer the carburettors may be retained by the competitor. The competitor may change the ignition timing & camshaft timing (if applicable) under the supervision of the Eligibility Scrutineer. Any item or items found to be illegal will need to be replaced with legal parts before a competitor competes in further races. The cost of such work will be met by the competitor / entrant concerned.

Technical Checking

- a) The Championship Eligibility Scrutineer /Championship Organisers reserve the right, to inspect, test, measure, seal or impound any component or liquid (including fuel) fitted to or used in conjunction with any car registered in the Championship either personally or through a nominated representative. Any cost associated with scrutineering or eligibility inspections (including but not limited to transportation, checks, inspections, rebuilds etc) will be the sole responsibility of the Entrant / Driver.
- Entrants must at all times comply with the directives of the Eligibility Scrutineer and the Championship Organiser in respect of scrutineering and eligibility checking.
- c) Any component sealed by an Motorsport UK Official must remain sealed and may not be tampered with in any way. In the event of a seal needing to be broken for repair or replacement, prior to doing so the Eligibility Scrutineer must be informed in writing and approve the seal being broken. Re-sealing will take place after technical checks have been made at the next race meeting, or by an authorised engine builder.
- d) All components and parts on the vehicle that are deemed relevant to safety performance and legality of the vehicle may be required to carry Championship seals.
- e) All Championship seals fitted to a car and its relevant parts will be recorded by the Eligibility Scrutineer.
- f) Queries concerning eligibility should be referred in writing to the Championship Eligibility Scrutineer at least seven days prior to an event entered to permit a ruling in advance of any meeting at which it is intended to compete. Electronic communication is an acceptable format for this purpose.
- g) Tests to establish the power output of any car may be carried out by the organisers or their representatives. Such power testing will be used using a rolling dynamometer equipment.
- h) Components on competitor's cars may be verified by comparison with the similar components sourced from Official 600 Racing parts.

The organisers (in addition to any other powers they may have under these Regulations) reserve the right before or after any race in the Championship to designate any one or more of the competing cars for special eligibility scrutineering. Upon such election being made the competitor shall immediately place the car under the control of the organisers and be deemed to have permitted all such scrutineering, examination and testing as the organisers may responsibly require to undertake. The organisers have a right to have present any other specialist(s) of their choosing and:

Examine the car at the circuit for such period as they may reasonably require and take fuel samples and/or:-

Retain the car for detailed examination at premises chosen by the organisers. If the organisers elect to retain the car they shall make it available for collection by the competitor at least several days prior to the qualification session for the next race in the championship/series unless the car is found to be in breach of these regulations and/or:-

Seal the car and its components in such a manner as they may choose, and require the competitor at their own expense to present the car at any other premises chosen by the organisers for detailed examination within a specified period and/or remove the car by transporter at no expense to the competitor to an appointed location. The competitor will be advised in writing of the time, date and location of the subsequent testing or eligibility examination.

The overseen stripping of the engine or any required component will be undertaken by the competitor and/or mechanic/technician nominated by the competitor.

The organisers reserve the right to re-inspect vehicles at any time during the course of the season, should there have been a regulation infringement or circuit incident. Competitors will be personally and solely responsible for ensuring that their cars comply with their registration details and with these regulations for each event at which they are entered. Failure to comply in either respect will be a breach of these regulations. Queries concerning eligibility should be referred in writing to the organisers / Eligibility Scrutineer at least seven days prior to an event entered, to permit a ruling in advance of any meeting at which it is intended to compete. Tests to establish the power output of any car may be carried out by the organisers or their representatives. Such power testing will be carried out using rolling dynamometer equipment.

5.3 **SAFETY REQUIREMENTS:**

The following Articles of Motorsport UK Section K Safety Criteria Regulations will apply:

1 to 1.5.2; 1.6.1; 1.6.4 to 1.8; 2.1; 2.1.2(minimum); 2.1.4 to 2.3; and 3 to 14. Additionally:

- a) Protective padding must be applied and securely fixed to those parts of the roll cage with which the driver's body or helmet could come into contact.
- b) Towing points at the front and rear must be fixed to the front and rear frame rail, and must be indicated by yellow paint (or a clearly visible contrasting colour) and marked with the word 'Tow'. Towing eyes must be of suitable strength and attached to the car fit for the purpose of towing, any injury or accident resulting from the failure of a towing point will be the responsibility of the driver/entrant. Towing eyes may not protrude beyond the ends of the chassis frame rails.
- c) Additional doorplates and door striking plates must be fitted. (See Appendix 6.5 Technical Drawing for detail).
- d) Door release bolts must be fitted horizontally on the inside of the doors in a centre position (as originally fitted on import from the USA). This applies to both suicide and normal opening doors. The release bolt handle must be painted in neon paint in contrast to the inside door colour and a sticker (supplied by 600 Racing) must be applied to the exterior of the doors to indicate the position of the release bolt. It is highly recommended that two or three spot welds are added to the centre section of the door hinge to prevent it unfolding in a accident.
- e) A plumbed in fire extinguisher system must be fitted and must conform to Motorsport UK Regulation K3.1.2 (a) (GR Q19.14.7).
- f) The Motorsport UK waiver for Legends Cars against general Motorsport UK regulations J5.2.6 and J5.20.8 applies.
- g) Helmet and Racewear GR Q 10 applies throughout any competition, practice or Event.

5.4 **GENERAL TECHNICAL REQUIREMENTS & EXCEPTIONS:**

At the start of each event, practice or race each car will be presented in a manner that represents the formula. The organisers reserve the right not to issue the relevant paperwork to allow a car to be scrutineered, if it is felt not to be of an acceptable standard of preparation, this will include the presentation of a neat, clean and 'stock' appearance of a Legends Car, with any previous crash damage having been fully repaired.

These technical regulations were comprised from the 2000 official rulebook together with the modifications required and approved by SMRC/600 Racing for competition in Europe. Any INEX rule changes or modifications since publication of the 2000 rulebook, unless encompassed in these regulations, are deemed illegal and not permitted unless SMRC/600 Racing give written notice to all competitors. Legends Cars are designed to race in their standard/stock form only; this includes all aspects of their appearance (excluding paintwork & decals). Only those adjustments and additions specifically permitted under these regulations are allowed, otherwise any other changes will be deemed illegal.

All custom-made parts for Legends Cars, including body panels, must be obtained from 600 Racing, a 600 Racing authorised dealer or SMRC approved supplier. Non-custom parts are free within the control limits of these regulations.

Legends Cars have a waiver under the following provisions of the Motorsport UK General Regulations:- J5.2.6, J5.14.3 (lighting only), J5.14.4 and J5.20.8. and Q19.9.2.

5.5 **CHASSIS:**

5.5.1 FRAME/CHASSIS: All cars and frames running as Legends Cars must be produced and purchased through 600 Racing and must carry the serial number assigned to the car. The serial (VIN) number can be found on the Legends number plate on the chassis. This plate should be clearly visible at all times and not tampered with in any way. The car owner must be able to produce the title documents and/or proof of purchase or sanction to race from 600 Racing within 48 hours of an official request. Unless this documentation can be produced 600 Racing/SMRC can prohibit the cars from racing.

Gussets: Strengthening gussets may only be added in the spots described in Appendix 6.5 Technical Diagrams. No stock gussets may be removed. Additional strengthening of the pickup point on the frame for the 6½" rear axle upper radius rod is permitted with some freedom subject to, any additional gusset or tube must be similar in dimensions and thickness to those around this pick-up point, the bolt may only pass through the original pick-up point currently supplied by 600 Racing Europe, pick-up point thread and no other (apart from a lock nut if so desired).

A mandatory 'Left Side' bar in the rear must be added to every Legends Cars frame (Both coupes and sedans). The material used for this bar is $(1" \times 11/2" \times 0.120")$ wall or its nearest equivalent). The length for the sedan is $14^3/4$ " and the coupe is $13^1/2$ " (with an angle at one end). The distance this bar should be from the B-Pillar (See Section 10 for diagram) is 25".

Part number LC1059 Front clip brace 20mm square box 2.5mm thick and length between 200 & 275mm may be installed under side rear of front clip.

It is highly recommended to have the frame checked by an expert for metal fatigue every 12 months or following a major incident. Any Legends Car Chassis over four years old must be stripped and examined by an expert to ensure that it is fit for the purpose of racing, a copy of the report should accompany the car at all times. Cracked or broken frames are strictly prohibited from any 600 Racing/SMRC sanctioned event.

Suicide doors are only permitted on 600 Racing factory OEM frames, no changing of the original door hinging positions is allowed. The chassis cannot be modified or altered in any way, apart from the modifications allowed in these regulations or for any reason from the stock chassis supplied by 600 Racing.

- 5.5.1.1 Two side roof braces must be added to every car (other than coupes). The additional supports are shown in Appendix 6.5 (Drawing 10.2) Technical Diagrams of these regulations.
- FRAME/CHASSIS REPLACEMENT: Should the chassis become severely damaged, replacements must be purchased through 600 Racing/SMRC authorised dealer. The competitor must give the damaged chassis including VIN plate to 600 Racing for disposal before a new chassis will be released to the competitor, the replacement VIN plate will then be approved.
- 5.5.3 FRAME/CHASSIS REPAIR: Front and rear clips only may be replaced as long as they are replaced with the exact material that it is replacing and all pickup points must remain in stock locations as delivered currently from 600 Racing. The clips must be purchased from 600 Racing/SMRC approved supplier. The drivers compartment of the frame, (roll bars, cross braces etc) may not be repaired or replaced if damaged or altered in any way. The Eligibility Scrutineer reserves the right to disallow a repaired car which does not appear to have been properly repaired.
- 5.5.4 BOLTS and FASTENERS: Only the equivalent stock or upgraded steel fasteners and bolts may be used on the Legends Car. Fasteners may be drilled for safety (maximum wire hole size 3mm) wire but intentional weight saving modifications are not permitted. Aluminium and titanium or other lightweight fasteners are illegal. Bolts secured in their standard or currently supplied positions with 'Nyloc' nuts (i.e. steering rack, shock absorbers, panhard rod, seat belts, engine bolts, track rods, rod ends and others) must be secured using a full depth 'Nyloc' not a half nut, and two clear bolt threads must show past the nylon lock.
- 5.5.5 FIREWALL: A metal firewall is mandatory. A removable inspection plate is permitted in the firewall, but it must be totally sealed whilst the car is on track.
- 5.5.6 PICK-UP POINTS: Absolutely no modifications of the frame, pick-up points or spindles will be permitted unless referred to in these regulations or advised by 600 Racing/SMRC in writing to all competitors. Only one pick-up point for the panhard bar on the frame is permitted in the standard location. Damaged or bent spindle(s) and or pick-up points must be repaired by the beginning of the next race. Only one ¾" mild steel spacer is allowed and this is to be fitted in it's original intended position between the rear axle panhard rod and the axle casing pick-up point. All other spacers will be either ¼" or ½" and of mild steel material.
- 5.5.7 WHEEL BASE: All cars must comply with a minimum 73" + or ½ inch no tolerance outside these dimensions. To facilitate this wheelbase the rear panhard rod may be connected to either side of the Right Hand chassis pick-up point.

 Measuring wheelbase:- The measurement will be taken with the front and rear tyres on one side in line with each other. To determine this, the measuring tool straight edge, or line must touch three points. These points are the front of the rear tyre sidewall and the front and the rear of the front tyre sidewalls. The measurement is then taken from the front edge of the front wheel rim to the front edge of the rear wheel rim. The process is the same when measuring wheelbase on the opposite side of the car. Should a wheel rim be in such condition that it would not give an accurate measurement, the competitor will be requested to change wheels for a suitable rim so the measurement can be taken.

5.5.8 WIDTH/HEIGHT/OFFSET: The total overall width of the car front and rear may not exceed 60 inches. The car must be able to roll freely through a 60" wide gauge. The official gauge is fitted with a 60" 'trigger' bar, which must be capable of retaining it's position within the gauge while the car is being pushed through. All cars must be under a maximum of 48" in overall height. There must be a minimum of 6" between the inside edge of the rear brake drum and the rear frame rails. No wheel or axle spacers are permitted. The maximum camber (negative or positive) on either front wheel of a Legends car that will be permitted to race or practice with is 4 (four) degrees.

5.6 **BODYWORK:**

5.6.2

- 5.6.1 AERODYNAMICS: Spoilers, air dams or any other aerodynamic devices are not permitted.
- dimensions, steel thickness, location and configurations as supplied by 600 Racing/approved SMRC supplier. They must be securely fastened as supplied in original form (using the captive nut on the tabs).

 One additional bolt per frame rail may be added to secure the tab.

 BUMPERS, BOTH FRONT AND REAR MUST HAVE TWO ADDITIONAL SECURING DEVICES SAFETY WIRE LOOPS SHOULD BE USED AT EITHER END OF EACH BUMPER.

At the start of each practice or race straight undamaged bumpers (front and rear) will only be allowed to compete with un-repaired straight tabs of the maximum dimensions of mild flat steel material. The distance from the end of the chassis rails to the rear of bumper uprights (both front & rear) will be no less than the official tab gauge which measures approx 25mm (but the gauge will be the official gauge). See Appendix 6.5 for bumper dimensions.

BUMPERS AND NERF BARS: The front and rear bumpers must remain the standard

IF A BUMPER (FRONT OR REAR) BECOMES DISLODGED WHILST ON TRACK THE COMPETITOR MUST ENTER PIT LANE FOR THE BUMPER TO BE RE ATTACHED (TO THE SATISFACTION OF THE SCRUTINEER) OR A REPLACEMENT BUMPER BE FITTED. IT IS NOT PERMITTED TO RE JOIN THE TRACK WITHOUT A BUMPER.

- 5.6.3 CHROME PLATING/POLISHING: Parts such as bumpers, nerf bars, wheel rims and valve cam covers may be chrome plated or polished. Suspension parts may be nickel, zinc or similarly plated.
- 5.6.4 DOOR PLATES: A doorplate on the driver's side door, and striker plates on both doors are mandatory. (See Appendix 6.5 Technical Drawings). The door plate is optional for the Right Hand side door, and a competitor may use a door plate to cover the complete door area on either side of the car as long as it is only 1/8" thick.
- 5.6.5 FENDER WING MOUNTING: Stock fender/wing mounts may not be altered from the original (ie moving the inside of the fender/wing away from the grill). No additional mounts are permitted, the closest mounting holes to the grill must be used. Removal of the fibreglass on the body half under the rear wings is permitted. Competitors are strongly encouraged to carry out this modification, as it substantially aids safety checks of the rear axle pick-up points, chassis and other components.

- FENDER/WING HOLES & TRIMMING: A maximum of five holes in each of the front wings for air circulation and cooling of the engine is permitted, the diameter of these holes may not exceed 4". The outside edge of the front wings and the bottom of the front wings may not be trimmed. The inside vertical edge of the left hand wing (exhaust side) may not be trimmed. The inside edge of the right hand wing (carburettor side) may only be trimmed to allow the 600 Racing/SMRC approved and supplied one piece air filter to fit with minimum clearance. No holes are permitted in the rear wings or body shell apart from the trimming to allow for the exhaust silencer to clear the L/H rear wing, this to be kept as close to the exhaust system as practical. The outer edge of the rear wing may be trimmed for additional tyre clearance, but the wing contour must measure at least 10" from the main body shell.

 Measurements will be taken from a point on either rear wing above top dead centre of the tyre. The original standard position of wings to the body shell & frame must remain as supplied on each model.
- 5.6.7 FIBREGLASS COMPONENTS: All fibreglass body components must be purchased from 600 Racing or an authorised dealer/SMRC approved supplier and must carry the authorised decal of 600 Racing/SMRC, and may not be reinforced or intentionally lightened in any way with the exception of 5.6.6. These components must be securely attached to all cars. Any car failing in this regard can be excluded from the event. All body parts must remain in their standard location as supplied by 600 Racing. The grill, front wings and bonnet/hood must be of the same model.
- 5.6.8 GENERAL APPEARANCE of the CAR: All competitors must present a neat, clean and stock appearing car for any 600/SMRC sanctioned competition. Crash damaged cars must be repaired to the minimum technical standards and approved by the Eligibility Scrutineer or deputy before returning to competition. The Eligibility Scrutineer or deputy may deny a car from competing if it does not meet the minimum acceptable standards as mentioned above, and his decision will be final.
- 5.6.9 GRILL: The steel grill must remain within the stock dimensions, steel thickness, location and configurations delivered by 600 racing/approved SMRC supplier and may not be reinforced in any way. The grill must be the same model as the hood, grill shell & front fenders that are used. The grill mountings must not be modified.
- 5.6.10 HOOD/BONNET: Any bonnet hole(s) or louvers must be on the Left Side (Cylinder Side) of the bonnet, which means no hole(s) or louvers may be on the Right Side (Carburettor Side), over a line drawn from the centre of the front bonnet pin to a point which is the centre of the rear of the bonnet. Bonnet Louvers are defined as aluminium plates with maximum 3/8" edges. The size of the area for holes will be 1 x 4 inch diameter maximum or 3 x 2 inch diameter maximum holes in the hood. It is not permitted to run with the rear of the bonnet raised.
- MIRRORS: All cars must have an interior rear view mirror with a minimum area of 6". One pair of external mirrors must be mounted outside the doors, but each external mirror must not exceed a maximum of 10sq. inches area, and secured with a maximum of two fittings (i.e. two nuts and bolts, two pop rivets, two machine screws etc).

- SUNNING BOARDS: The running boards must remain within the stock dimensions, steel thickness, location and configurations as supplied by 600 Racing/approved SMRC supplier and may not be re-enforced in any way. The Left Hand support bar has to be modified to allow the UK exhaust system to pass. The tubing of the rear two chassis mounting brackets can be cut back to allow the exhaust to pass with a nominal clearance and then must have a flat plate/bar welded to cover the cut tubing, bent to pass under the exhaust pipe and re-connected to the original chassis position with the currently supplied bolts and washers. The metal plate/bar used to re-connect the tube back to the chassis, will be the same steel dimensions and thickness as the flat bar/plate in the part as currently supplied. (See Appendix 6.5 Diagrams).
- 5.6.13 SHEET METAL: The minimum thickness of sheet metal is .036". The rear deck (parcel shelf) shall be modified to remove the gaps between the bodywork & roll cage to provide a firewall between the drivers compartment and the fuel cell. In carrying out this modification the parcel shelf must not be moved from it's original position, no part of the modifications to the shelf will show above the lower edge of the side and rear window apertures. A fuel cell access hole is not permitted. The legends dashboard as Legends stock component as supplied by 600 Racing including the new fibreglass Pod-Dash & other than those as stated in 5.10.4.
- 5.6.14 SEATS: Only 600 Racing/SMRC approved FIA seats may be used. In altering the seat position for safety and comfort the front seat mounting brackets (two of) may be modified. The modified mountings must still be welded to the floor seat mounting rail (this rail position cannot be changed). If the seat mountings are longer that the originals then they should be suitably re-enforced, or made of heavier material in proportion to their length. The rear seat mountings cannot be altered.
- 5.6.15 WINDSHIELDS: As a waiver of Motorsport UK General Regulation J5.20.8. it is recommended a mesh screen be used for safety reasons or a Lexan windshield is permitted in the front window only. The maximum dimension of the rear window is 23" x 8 1/8" with a tolerance of 1/8".

5.7 **ENGINE:**

5.7.1 Should any competitor race with an engine that has not been registered with the Eligibility Scrutineer the competitor will have a 200 point deduction for that round and will run off the back of the grid for the remainder of that event. Competitors are allowed three (3) engines for the season, or 1 engine and 2 rebuilds, or 2 engines and 1 rebuild for the season. Either 1250 or 1200 may be used. Effectively this is 3 sets of engine seals. Engines must be sealed by the Championship Eligibility Scrutineer before use (as detailed in 5.7.2). The seal identification marks will be recorded and used to monitor the rebuild or replacement of the engines. The breaking of any seal will indicate that the engine has been rebuilt or replaced. The exception is that any minor repairs or adjustments may be carried out under the direct supervision of the Eligibility Scrutineer or a nominated deputy. Engine seals can only be broken with the prior approval of the Championship Eligibility Scrutineer. Any seals broken without prior approval will deem the engine to be non-compliant. All engines must be registered with the Eligibility Scrutineer before being used in the championship. Should more than 3 (three) engines, or rebuilds as above be used in a season the competitor will run off the back of the grid for the next 2 races, even if it be at the next round. This will apply to each engine, or rebuild over 3 (three). This rule will also apply to team cars. Should any competitor race with an engine that has not been registered with the Eligibility Scrutineer the competitor or team car will have a 200 point deduction for that round and will run off the back of the grid for the remainder of that event.

stock Yamaha FJ1200/XJR1200/XJR1250 (sealed) as supplied by 600 Racing (UK)/approved SMRC supplier. Only those changes as described in these regulations are permitted to be made to the 1200's only. A Yamaha FJ1200/XJR1200 from other countries other than America may only be used if it meets all the specifications of the current USA model supplied through 600 Racing.

All engines (1250 and 1200) must have at all times the four central and two rear (nearest to the bulkhead) head nuts drilled for possible sealing by the Eligibility Scrutineer. Two holes must be drilled in each of the six nuts as close as to the top of the domed part of the nuts as possible. The holes must be 2mm or larger. An

GENERAL ENGINE SPECIFICATION RULES: The engine must remain a factory-

(nearest to the bulkhead) head nuts drilled for possible sealing by the Eligibility Scrutineer. Two holes must be drilled in each of the six nuts as close as to the top of the domed part of the nuts as possible. The holes must be 2mm or larger. An additional seal will be attached by the Eligibility Scrutineer. This seal must remain in place at all times, should there be a need to check shims or cams this can only be done under supervision of the licensed scrutineer. Gear boxes must be sealed to the engine using two adjacent bolts, drilled with holes to 2mm or larger, in the vicinity of the oil filter. All sealing points must be clearly identified by contrasting colour paint.

- 5.7.3 Cranking Compression: All Engines. (see 5.7.14) Aftermarket gaskets are permitted.
- 5.7.4 XJ1250 Sealed Engine Specifications:

5.7.2

1200 Cylinder Heads can be used on 1250 engines but MUST have the same cc as 1250 engines.

Any brand new XJ1250 engine should only be purchased through 600 Racing i.e. invoiced through 600 Racing / Handy Distribution and will be supplied with 600 Racing seals.

600 Racing / SMRC approved sealed condition. Any engine which does not comply with the above, must be purchased with either;

600 Racing seals attached in accordance with the current regulations. The seal numbers must submitted to 600 Racing for verification with the approved engine builder who originally built the engine, by means of the 600 Racing engine report document.

Scottish Championship only – engines may use Motorsport UK seals for the season.

Or if the engine has no seals, or non 600 Racing/SMRC approved seals, the engine must have been previously used in a road bike

Procedure for emergency repairs to sealed engines at race meetings:-

The Eligibility Scrutineer or his nominee must be informed and be present before any seals are disturbed / broken / cut.

It is at the Eligibility Scrutineer's discretion if any repairs may be carried out. The Scrutineer must remove the seals required.

Should the Eligibility Scrutineer be called away a replacement scrutineer / official must be called to replace him to oversee the repairs.

As parts are removed they are to be marked (with scrutinising paint or tagged with a seal to ensure correct /same parts are refitted), once fitted seal / paint may be removed.

In the event of a replacement part being required, eg. Camshaft, this is to be marked and the Eligibility Scrutineer will list all new parts fitted to be referred to the approved / official engine builder for later inspection on re-sealing.

Any engine builders seal removed will be held by the Eligibility Scrutineer and will be replaced with an Motorsport UK seal for this race weekend, which may be used for the remainder of the season in the Scottish Championship. The engine may need to be re – inspected by the official / approved engine builder prior to the next round, and officially resealed. The cost of inspection, rebuilding and sealing to be paid by the competitor.

If on inspection by the Scrutineer a discrepancy is found, all points scored with this engine with temporary seals will be forfeited plus an additional 200 points penalty.

All results will remain provisional until the engine has been declared legal.

The 1250 engine must remain sealed and may not be restored to a 1200 engine (the 1250 engine will have a serial number with P502E/P503E/P506E/P508E/P515E engine number prefix – please note: P502E are not recognised as legal in the USA as this is a European engine serial No). The 1250 engine with the 1250 serial number can only be raced as a sealed engine. Repairs, overhauls or maintenance required that involves the seal(s) to be broken will only be carried out by a 600 Racing/SMRC authorised engine builder(s). Engine must be resealed with 600 racing or SMRC / Motorsport UK seals by approved 600 Racing/SMRC engine builder.

The only modifications permitted to be made to the factory sealed 1250 engine are:-

- A. Changing the carburettor jets (changing the main jets, idle jets and air corrector jets is allowed, changing the piston spring and metering needle is also allowed).
- B. All stock carburettor adjusters may be used.
- C. Adjusting the valve shims.
- D. Installing an aftermarket clutch and spring of original design or twin plating the original spring plate. (No aluminium clutch plates are allowed).
- E. Upper head oilers, heavy duty valve springs, and "Pinned" Camshafts are permitted only if installed by an authorized engine builder. It is permissible to return the oil from the oil cooler to any part of the engine.
- F. Steel liners and Wiseco (Legends Edition) Pistons are permitted as supplied by 600 Racing.
- G. A water Cooled Cylinder Conversion may be used by means of parts as supplied by 600 Racing. This conversion must be fitted by a 600 Racing/SMRC authorised engine builder.
- H. Oil pressure relief valve may be shimmed to increase oil pressure.

 Apart from items A to H above and the fitting of any aftermarket connecting rod bolts

 ABSOLUTELY NOTHING CAN BE IMPROVED ON THE ENGINE this includes
 machining any component to a better tolerance than supplied as OEM.

NOTE TO SMRC XJR1250 ENGINE REBUILDER(S):

All permitted modifications to the FJ1200/XJR1200 are strictly illegal on the XJR1250 (sealed). The objective of the approved engine rebuilder(s) is to repair or maintain the XJR1250 (sealed) in its' absolute 'stock' OEM condition. This will mean that no oversize pistons are allowed and therefore once a sleeve is worn or damaged it must be replaced with the standard size Yamaha part, or 600 Racing supplied wiseco 0.004 or 0.008 inches oversized pistons. Any rebuilt or repaired XJR1250 (sealed) that is found to have a performance advantage over a 'stock' engine of this type may lead to the approval of the engine builder being withdrawn by 600 Racing/SMRC and a 12 month ban to the competitor entering 600 Racing / SMRC sanctioned events.

- 5.7.4.1 Only Camshaft Yamaha part No 5EA-12171-00 (inlet) and 5EA-12181-00 (exhaust) are allowed. Both cam timing dots must be visible in cam cap window at TDC. The only camshaft timing wheels permitted are for the carburettor specification camshaft, cam wheels from injection shafts are not allowed.
- 5.7.4.2 No slotting, oversize drilling of cam gear boltholes, only cam bolts part no. 90105-6424 may be used.

Camshaft lobe dimensions

Intake A 35.950-36.050 mm Limit 35.850 mm

Intake B 28.058-28.158 mm

Exhaust A 35.950-36.050 Limit 35.850 mm

0

Exhaust B 28.045-28.145 mm:

Degree Manufacturers Tolerance

0 8.04 8.04 5 7.95 7.99 7.69 7.87 10 7.40 7.61 15 30 5.79 6.05 3.40 3.64 45 0.66 0.84 60 0.20 0.26 75 0.05 0.09 90

0

105

- 5.7.4.3 Cylinder deck to piston heights must be a minimum of 0.013 thou, cylinder height 3.475 inches, together with Standard Yamaha steel base gasket part no 5EA-11351-00 (0.010 thou thickness gasket) will give the required piston to deck clearance. Bore and Stroke, 79.0 x 63.8 mm displacement 1251 cm3.
- 5.7.4.4 Only standard Yamaha pistons Part no 5EA-11351-00 or legends edition Wiseco pistons up to 0.008 thou oversize are permitted.
- 5.7.4.5 Only standard Yamaha or Wiseco piston rings may be used. No Total Seal piston rings are allowed.

- 5.7.4.6 The only permitted machining of the valve seats angles are;-75-60-45-15, 70-60-45-30, 60-45-30, 60-45-15. The seat width min 0.030 thou. Valve head dia (intake) 28.90-29.10mm, (exhaust) 24.90-25.10 mm Valve face width (intake) 1.980-2.550 mm, (exhaust) 1.980-2.550 mm Valve seat width (intake) 0.90-1.10 mm, (exhaust) 0.90-1.10 mm Valve stem dia (intake) 5.475-5.490 mm, Limit 5.445 mm Valve stem dia (exhaust) 5.460-5.475 mm, Limit 5.430 mm Valve guide inside dia (intake) 5.500-5.512, Limit 5.552 mm Valve guide inside dia (exhaust) 5.500-5.512 mm, Limit 5.552 mm Valve stem to valve guide clearance (intake) 0.010-0.037 mm, Limit 0.080 mm Valve stem to valve guide clearance (exhaust) 0.025-0.052 mm, Limit 0.100 mm Valve stem runout 0.010 mm
- 5.7.4.7 No enlarging of the seat inside throat diameter.
- 5.7.4.8 Valve face angle must be 45 degrees, No back cutting, the vale must remain standard, Yamaha part no36y- 12111-00 and 36y-12121-00.
- 5.7.4.9 Heavy duty valve springs or valve Spring shims can be used to take the same amount of space that has been cut away if the valve seats and valve faces have been cut, with a max installed pressure 68 psi.
- 5.7.4.10 Only XJ series heads may be used. (No fi series heads).
- 5.7.4.11 Cylinder head resurfacing is allowed, but additional Base gaskets will be required to ensure that a compression ratio of 10:1 is not exceeded.
- 5.7.4.12 Cylinder head CC in standard form is 33.2cc to 34.2cc any variance below this will require additional gaskets be fitted.
- 5.7.4.13 Internal components cannot be polished, Bead blasted, Shot peened.
- 5.7.4.14 All other components to be stock Yamaha parts.
- 5.7.4.15 An alternative to heavy duty cylinder head studs is permitted by way of an "inverted top hat" insert and non-stock cylinder head nut.
- 5.7.4.16 The stock I.D.at the bottom 1/16 (one sixteenth) of the valve seat insert is 0.990" for the intake port and 0.830" for the exhaust port. No port alterations of the intake or exhaust below the seat are permitted.
- 5.7.4.17 CAMSHAFTS: (1200cc engine only)

The cam shaft (one intake and one exhaust) must remain as stock Yamaha FJ1200/XJR1200 as and in the same location supplied by 600 Racing / SMRC approved supplier. The camshaft marking 'I' (Intake) and 'E' (Exhaust) may not be removed, and must remain in there appropriate positions. Stress relieving by machining or polishing on the radius next to the cam gear or on the shaft is permitted (see Appendix 6.5 for drawing). Modifying any part of the lobes (lift, profile, duration, weight etc.) is illegal. Aftermarket overhead oiling systems for the camshafts are permitted. Steel billet intake cams are not permitted. Installation of a ¼" ID x ½" OD piece of 4130 aircraft steel the full length of the camshaft is permitted. Note: This modification must be carried out in a very specific manner, Please contact 600 Racing for details.

5.7.5 FJ & XJ 1200 Engine Specifications:

Unless otherwise specifically stated within these regulations only the original stock components supplied & intended for FJ & XJ 1200 engines are allowed.

Carburettors:

Changing the carburettor jets is allowed.

All stock carburettor adjusters may be used.

Changing the main jets, idle jets and air corrector jets is allowed.

Changing the piston spring and metering needle is allowed.

The emulsion tube cannot be modified in any way and must remain as standard.

Material cannot be removed from any part of the carburettor body or piston.

Aftermarket gaskets are permitted.

The above apply to all 1200 and 1250 engine carburettors.

- 5.7.6 AIR FILTERS: Only 600 Racing/or SMRC approved as supplied by 600 Racing air filters and outer wear pre-filter coverings are permitted. Air filters may not have an element more than 3" in height (bottom of filter element to top). Velocity/ram stacks are not permitted. No air filters that direct air flow to the carburettors or increase air flow are permitted (including those with moulded ram stacks). The air filter element must not contain, either inside or outside, any heat shields or air deflectors of any description. No additional items are permitted within the air filter other than the element itself. The use of ram pipes is prohibited. Air filters constructed with fibreglass parts are not permitted.
- 5.7.7 CAM CHAIN: The cam chain must remain as stock Yamaha FJ1200/XJR1200 as supplied by 600 Racing/SMRC approved supplier.
- 5.7.8 CAM CHAIN ADJUSTERS: Aftermarket manual cam chain adjusters are permitted.
- 5.7.9 CARBURETTORS: The carburettors, float bowls and emulsion tubes must remain as stock Yamaha FJ1200/XJR1200/(XJR1250 sealed) as supplied by 600 Racing/approved SMRC supplier. Only carburettor jets and needles may be replaced and only stock adjusters used. No other modifications to the carburettors or float bowls are permitted. Modifications or components to increase or restrict airflow to the carburettors (such as velocity stacks, heat deflector shields, internal modifications not listed above) are not permitted. Only the OEM heat shield between the carburettors and engine is permitted and may not be altered in any way.

Plastic topped carburettors are not permitted

The inlet rubbers must have the marking 36Y on the component and may not be altered in any way.

Throttle inlet diameter maximum 36mm and may not be machined or polished or altered in any way.

Choke diameter maximum 29mm and may not be machined, polished or altered in any way.

The Carburettor piston may not be altered in any way, and the diaphragm hole must not exceed 4mm.

The Diaphragm must not be altered from manufacturer's specification.

5.7.10 CLUTCH: The clutch (plates and springs) may be replaced with any aftermarket type of the same design (no aluminium or titanium clutch plates). Twin plating the original spring diaphragm plate is permitted and recommended.

5.7.11 CYLINDER HEAD: The original cylinder head must remain in unaltered 'as cast' condition with the exception of machining the head gasket surface. Valve seat inserts may be reworked or replaced with OEM or aftermarket seats of original dimensions. The stock ID at the bottom of the 1/16" (one sixteenth) is 0.990" for the intake port and 0.830" for the exhaust port. No port alterations of the intake or the exhaust below the seat are permitted. O-ringing the head gasket seal area is not permitted. The combustion chamber may be matched and cc balanced to the highest cc chamber, which has been unaltered. Relief cuts for cc balancing may not exceed the bore size.

A combustion chamber may be repaired by welding and grinding back to the official 'stock' configuration of the combustion chamber. An alternative to heavy duty cylinder head studs is permitted by way of an 'inverted top hat' insert and non-stock cylinder head nut.

(not permitted for World Final INEX events).

- 5.7.12 COMPRESSION RATIO: The compression ratio may not exceed 10.00:1 (no tolerance). Only the following may be done to meet this rule:- machining the piston domes, machining the gasket surfaces of the cylinder head and/or cylinder casings.
- 5.7.13 CRANK SHAFT: The crank shaft must remain stock FJ1200/XJR1200 as supplied by 600 Racing/SMRC approved supplier. Modifying the throw balances or weight of the crank is illegal; minimum weight 27lbs. One throw on the crank must have no balancing holes in it.
- 5.7.14 CRANKING COMPRESSION: The cranking compression testing method is with all spark plugs removed, with throttle fully open and engine to be cranked between 10 and 12 revolutions to determine the cranking compression value. Cranking compression value must not exceed 165 lbs/sq in for 1200 engines and 180 lbs/sq inch for 1250 engines on any of the cylinders. On the 1200 engine the cam timing may be adjusted accordingly to meet the requirements of this rule by slotting the cam sprocket gear or substituting with an aftermarket cam gear sprocket (this is not permitted on the 1250 sealed engine). There is no tolerance for 1200 engines over 165 lbs/sq in. It is recommended that engines are set below the maximum to allow for variances of heat. The Scrutineer may request a change of battery should the engine not turn over sufficiently.
- 5.7.15 ENGINE COATINGS: Only the coatings a supplied stock from the factory are permitted throughout the engine. Intentional removal of any coatings is not permitted. Exhaust manifold pipes may be painted with high heat paint only and they may also be wrapped in manifold heat tape.
- 5.7.16 ENGINE COOLING: An extra fan(s) internal duct work as approved by 600 Racing, remote oil filter, header wrap, and oil cooler is permitted, oil coolers must comply with these regulations see Oil Cooler Section (5.7.21).
- 5.7.17 ENGINE SERIAL NUMBERS: All engine casings must have a YAMAHA serial number. An additional engine seal will be attached by the Eligibility Scrutineer that must remain in place at all times, Any engine casing without a serial number will be considered illegal and not be permitted to be used in any 600 Racing/SMRC sanctioned events.

- 5.7.18 ENGINE LOCATIONS & MOUNTS: The engine and upper and lower engine mounts must remain within the stock dimensions, steel thickness (no aluminium mounts), location and configurations as currently supplied by 600 Racing/SMRC approved supplier. The right side of the engine may be fitted with an additional aftermarket steel mounting no more than 4½ wide; no mounts may be welded to the frame rails apart from the two right side factory fitted lugs. If the optional Right Side mount is used the original mounting lugs/brackets on this side may be removed. No engine mounts can be angled or altered in any way.
- 5.7.19 OIL ADDITIVES: The following additives in the engine oil are not permitted:-hydrazine, toluene, dinitroltoluene, dioxane, propylene oxide or nitropropane.
- 5.7.20 OIL CATCH CANS: An oil catch can (minimum 500ml maximum 1000ml capacity) must be used. It must be securely fastened and remain within the engine compartment. It may only be routed to by a hose from the stock crankcase breather opening, or the oil fill cap.
- 5.7.21 OIL AND WATER COOLERS & LINES: Oil coolers must be cooled by air only (no dry ice systems or other type). All oil & water cooling systems (including lines) must be mounted in the engine compartment only. No oil coolers or lines may be mounted in the drivers compartment or in or on the rear deck or fuel cell compartment. More than one oil cooler is permitted. Oil cooler fans are permitted. Ductwork behind the oil cooler to direct hot air away from the engine is permitted; this ductwork must not protrude below or outside the frame rails. Push-lock fittings are permitted. Oil coolers may not be mounted below the bottom of the front bumper; all oil coolers must be securely mounted on mild steel mounting rails or plates and drilled only for fasteners or outlets for oil lines. Oil cooler air scoops are permitted (with a maximum of 1/8" sheet metal (aluminium permitted)) but must be kept completely within the frame rails and must not project lower than the front bumper.
- 5.7.22 OIL CRANKCASE BREATHERS: The only place that the crankcase may have a breather is a) under the carburettors at the stock outlet or b) from the oil filler cap.
- 5.7.23 OIL FILTERS, REMOTE: Remote oil filters are permitted and must be mounted in the engine compartment only. Inside or outside mounting of the remote oil filter to the frame rail is permitted. The remote oil filter must be located in a position where it cannot be easily damaged in the event of an accident. Remote oil filters may not be mounted below the bottom of the front bumper.
- 5.7.24 OIL PUMP: The stock oil pump may not be modified in any way. Relief valves may be shimmed. Sump baffle may be installed.
- 5.7.25 PISTONS & RINGS: The cylinder bore may not exceed 77.57mm or 3.054" (maximum .022" overbore from stock). Only Yamaha pistons (Part No 1TX 11631-00 and 1TX 11636-00) or forged Wiseco Pistons (Part No K1188, L1195, L1199 and L1202) may be used. Only Yamaha rings (Part No 1TX 11610-00 and 1TX 11610-20) or Wiseco Rings (Part No 21-3041X9 and 21-3051X6) may be used. These rings may not be altered in any way. The ring lances and lower part (skirts) of the piston may not be altered from the original in any way. Gas-porting the pistons are not permitted. Worn cylinder sleeves may be replaced with aftermarket sleeves. Wrist/Gudgeon pin buttons may be used.

- 5.7.26 RODS (CONNECTING): The rods must remain in stock for the FJ1200/XJR1200 delivered by 600 Racing/SMRC approved supplier. Rod bolts may be changed to any aftermarket type. Only shotpeening the rods is permitted (no polishing by any means is permitted). Weight balancing to the lightest unaltered rod is permitted. All dimensions must be stock. XJ1250/1300 connecting rods are not allowed.
- 5.7.27 STROKE: The stroke must remain stock for the FJ1200/XJR1200 63.8mm.
- 5.7.28 VALVES: Only Yamaha FJ1200/XJR1200 valves are permitted. No modifications are permitted to the valves with the exception of altering the number of angles of the seat and a maximum backcut width up to 0.200" is permitted from the edge of the valve. Valve jobs are permitted. Only stock valve lifter and adjuster shims may be used.
- 5.7.29 VALVE GUIDES: The valve guides must remain the same size, length and location (see Appendix 6.5 for drawing). The guides may not be altered in any way. Shotpeening of valve guides is not permitted. Brass aftermarket valve guides of the same dimension of stock may be used.
- 5.7.30 VALVE SPRINGS: The valve springs may be replaced with aftermarket steel springs. Only stock steel valve spring retainers and clips/keepers are permitted. No titanium or other lightweight alloys are permitted.

5.8 **SUSPENSION**:

- 5.8.1 BALL JOINTS: The upper and lower ball joint must remain stock, within the stock dimensions, steel thickness location and configurations as supplied by 600 Racing and may not be reinforced in any way. For the purpose of checking dimensions the Eligibility Scrutineer may select a ball joint from 600 Racing supplied parts and compare the dimensions against the similar component on the competitor's car. One or two (Minimum ¼" Maximum 7/16" width) jam nuts are permitted on the upper and lower ball joints. Each ball joint must use at least one jam nut. The jam nuts may not be welded to any component. Additional Split pins or R Clips are acceptable as nut locking devices.
- 5.8.2 HEIM ENDS/ROD ENDS: Only steel rod ends as supplied by 600 Racing or of the same dimensions are permitted on a Legends Car. The stock rod ends are designed to bend/break and absorb energy under impact and the competitor accepts the responsibility and risk of upgrading rod ends. Rod ends may be upgraded, but aluminium, titanium or other lightweight rod ends are not permitted.
- JAM NUTS: At least one jam nut is required to be used with all rod ends, clevis ends and ball joints. One or two (Minimum ½" Maximum 7/16" width) jam nuts are permitted on the upper and lower ball joints. Split Pin or R Clip in addition are acceptable.
- 5.8.4 LOWER CONTROL ARMS: The lower control arms must remain stock, within the dimensions (12½" x 16¼"), steel thickness, location and configuration delivered by 600 Racing (UK)/SMRC and may not be altered in any way. Each measurement will have a tolerance of +/- 1/8" (0.125").

- 5.8.5 RADIUS RODS/PANHARD BAR: The radius rods and panhard bar must remain stock dimensions (radius rods either 6½", 11" or 12" in length panhard bar 23½" in length), aluminium thickness, location and configurations of the original, supplied by 600 Racing. Each measurement will have a tolerance of +/- 1/8" (0.125"). Steel radius rods or panhard bars are not permitted. The 11" and 12" rods may be interchanged anywhere on the car as long as the car still meets all other specifications contained within the formulae rules.
- 5.8.6 REAR AXLES (HALF SHAFTS): The long and short rear axles must remain two piece, within the stock dimensions, steel thickness, location and configurations as supplied by 600 Racing/approved SMRC supplier, and may not be altered or reinforced in any way. The outer face of the half shaft, or shaft modified for lightening purposes or axle casings not in accordance with the rules are not permitted. New one-piece axles supplied by 600 Racing must carry the INEX logo. Shaft dimensions as per drawing in Appendix 6.5.
- 5.8.7 RIDE HEIGHT: Restricting the rear axle movement in any way other than the 'stock' components is not permitted. The car may have no less than 3 ½ inches between the bottom of the frame rails and the level ground. This measurement will be taken without the driver in the car. The Eligibility Scrutineer or deputy will designate a location where ride height checks will be carried out.
- 5.8.8 SHOCKS: All Legends Cars Carrera Shocks #3363 or #3363R or Bilstein (gas pressure single setting). The Bilstein shocks are stamped with the INEX logo and can only be as supplied by 600 Racing/approved SMRC supplier. Shock Numbers or INEX marks and / or silver security stickers must be visible at all times. Changing or altering the fluid inside is illegal. Shocks may be turned upside down and or the upper part of the rear shock may be mounted on either side of the inside or outside of the frame. Shock bumpers are permitted.
- 5.8.9 SPINDLES/FRONT STUB AXLE: The spindles (and pick-up points) must remain stock, with the stock dimension, steel thickness, location and configurations as supplied by 600 Racing. The new approved aluminium spindle supplied by 600 Racing must be installed by using the larger ball joint and upper arm; the spindle arm as supplied by 600 Racing must have the INEX logo visible on top at all times. Damaged or bent spindles and pick-up points must be fixed by the beginning of the next race and with prior approval from the Eligibility Scrutineer. Additional gussets, strengthening (including over welding) is not permitted.
- 5.8.10 SPRINGS: All Legends Cars must use a 10" or smaller length spring. Any spring weight combination and aftermarket springs are acceptable. Only one spring is permitted per shock. Spring rubbers are not permitted.
- 5.8.11 UPPER CONTROL ARMS: The upper control arms must remain stock, within the stock dimensions (4½ " in length) steel thickness, location and configurations supplied by 600 Racing and may not be altered in any way. The tolerance on the measurement will be +/- 1/8" (0.125").

5.9 **TRANSMISSION:**

5.9.1 GEAR RATIOS: The only differential gear ratio permitted is a 2.93 only for all 600 Racing/SMRC sanctioned races. The gears must remain within the stock dimensions, steel thickness, location and configurations as supplied by 600 Racing/approved SMRC supplier. The use of any other unauthorised gear ratio is illegal.

1st 40/14 (2.857) 2nd 36/18 (2.000) 3rd 33/21 (1.571) 4th 31/24 (1.292) 5th 29/26 (1.115) Primary reduction ratio 98/56 (1.750) Secondary reduction 39/18 (2.167)

- 5.9.2 CLUTCH OPERATION: Rubber or steel-braided clutch lines are permitted. The master and slave cylinder must remain stock, (Yamaha part number SEA 16381-00) in their original positions and configurations. The clutch pedal may be 'cranked' over to give greater driver leg comfort, but only in conjunction with removal of the left side brake pedal. No needle bearing upgrades allowed.
- 5.9.3 DRIVE SHAFT/PROP. SHAFT: The drive shaft, flanges and u-joints must remain within the stock dimensions, steel thickness, location and configurations as supplied by 600 Racing. Lightening the drive shaft in any way is illegal. A 600 Racing approved drive shaft retainer strap is permitted. A maximum of three retainer straps of 1/4" thickness and 3/4" width are permitted.
- 5.9.4 REAR ENDS/DIFFERENTIALS/AXLE CASINGS: Only the 10 bolt pattern 5/8" wide flange Toyota, locked steel rear ends are permitted. All rear end components and pick-up points must meet the specifications of the original stock components as when the Legends Car was supplied 'New' with 0 camber +/- 1 degree tolerance (scrutineer check after practice, before race one). Double Shear housings are permitted, see Appendix 6.5 Technical Diagrams. The rear end must be locked (all spider gears welded or a steel spool of a minimum 6.0 lbs (six pounds) weight as supplied by 600 Racing/approved SMRC supplier only). No limited slip differentials, aftermarket differentials, quick change rear ends, floaters, homemade or otherwise, are permitted. Only OEM bearings are permitted. No hemispheric or similar type bearings are permitted. No spacers are permitted between the backing plate and bearings. The planet gear pin may be cut out to improve the removal of broken half shafts, the pin ends and all the planet gears must remain in place unless a spool is being used. Gussets and modifications permitted on the rear axle – see Appendix 6.5 Technical Diagrams of these regulations; these are the only additional gussets allowed on rear axles, all pick-up points are to remain in the same dimensions, steel thickness and configurations supplied by 600 Racing.
- 5.9.5 SPROCKET ADAPTORS: The sprocket adaptors must remain stock, within the stock dimensions, steel thickness, location and configurations of the original, as supplied by 600 Racing/approved SMRC supplier. Set screws for the sprocket adapter nut are permitted. Sprocket adaptor/propshaft bolts may be drilled for security wiring. Lightening the sprocket adaptor for weight savings in any way is illegal.

5.9.6 TRANSMISSIONS & GEARSHIFT MECHANISM: The transmission and transmission gears must remain stock Yamaha FR1200/XJR1200/XJR1250(sealed) as supplied by 600 Racing/SMRC approved supplier. They may not be lightened in any way. The transmission gears may be shimmed only for the purpose of proper engagement. Standard and aftermarket shims may be used. The gear shift mechanism must remain as a "stock" part and in original position / location and configuration supplied by 600 Racing. Needle bearings are not allowed.

The gear shift lever and link rod must be as per the 'stock' part. The aluminium clamped lever on the splined shaft from the engine may be changed for the steel splined Yamaha part supplied by 600 Racing and modified for length. The 'Triangle' may have a welded boss/bush added to minimise play in this component. Needle bearings are not allowed

Reverse Gears: All Legends Cars must be fitted with a reverse gear that is in operational order at all times Only a 600 Racing supplied reverse box (or a box from an SMRC approved supplier) with a mechanism running a one to one forward drive is acceptable; no other system is allowed. The original location, metal thickness, dimensions, configurations and ratio of all components and parts supplied with the mechanism cannot be altered in any way; any weight saving measures on these components will be considered illegal. Eligibility Scrutineering will apply and component sealing will take place. Only 600 Racing upper and lower brackets can be used for installation of the reverse system

5.10 **ELECTRICS**:

IGNITION & WIRING SYSTEM: The complete ignition/engine control system must be the original OEM parts for Yamaha FJ1200/XJR1200. The stock ignition control box (black box) must remain in it's original position as supplied by 600 Racing/approved SMRC supplier on the front bulk head engine side on the right hand side as viewed by the driver. A 600 Racing approved ignition control box and ignition plate is permitted, neither of these ignitions can be modified or tampered with in any way, the RPM limiter must be in proper working order at all times and must. remain unmodified and not tampered with in any way. Only one ignition box per car is allowed. The wiring harness should be the standard factory production part number LC155X00X001 supplied by 600 Racing with the quick fit connectors to allow easier engine removal are permitted; only in-line fuses are permitted (no fuse blocks). All wiring must be in visible connections (no junction boxes).

Electronic throttle controls (traction) are not permitted.

Coils, Coil Wires and Spark Plug Boots: These components must be stock Yamaha FJ1200/XRJ1200/XRJ1250 (sealed) parts as supplied by 600 Racing/approved SMRC supplier. The spark plugs and boots may be replaced with any aftermarket type with similar thread size; resistors must remain in the spark plug boots. The FJ1200/XJR1200 coils and leads may be replaced with 'Dyna 2.2 Ω ' from a 600 Racing/SMRC approved supplier.

The 'stock' coil mount must remain in it's currently supplied position by 600 Racing. The ignition plate may be slotted to advance the timing on the FJ1200/XJR1200 only. No aftermarket electronic ignition advances are permitted.

600 Racing/SMRC reserves the right to provide a substitute ignition/engine control system to any competitor at random at any time. The 600 Racing/SMRC approved system will be exchanged for the competitors system and must be used for that event. 600 Racing/SMRC is not responsible for any failure of the component(s) supplied. Re-positioning of the ignition, starter, choke, gear position indicator & rear light switches only to a small panel on the inside of the right side door is permitted. Or projecting them from the standard Legends dashboard position by no more than 4 inches maximum, and by means of a simple sheet metal fabrication only. This is to assist those drivers having difficulty reaching the dashboard whilst strapped in. A 600

Racing supplied f/glass dash pod only is available and approved.

Rain Lights: All cars must be fitted with a FIA specification, rear facing red warning(s). They must be external mounted in a vertical plane at the rear of the car and comply with K5. It must be illuminated when requested by the Clerk of the Course or other official.

No forward facing lights of any description are allowed.

- 5.10.2 ALTERNATORS: Modification to the charging system is not permitted. The alternator must be charging at all times. No switches disconnecting the alternator are permitted.
- 5.10.3 BATTERY: Only the 'stock' battery or one of similar dimensions (7 1/8" x 8" x 6 1/2" approx) and weight to the stock battery may be used. A top post or side post battery may be used. Motorcycle batteries may not be used. The battery must remain in its stock location on the rear bulkhead and securely mounted. The original stock battery bracket may not be altered in any way. (See drawing Appendix 6.5 measurement 5 1/2 inches from chassis rail).
- 5.10.4 GAUGES: The only gauges permitted are ones that record the following:- engine rpm, exhaust gas temperature, lap timer, oil pressure and oil temperature. Gear change lights are also permitted. The following information must not be recorded:- O2 mixture (oxygen/fuel); throttle position sensor; brake line PSI or any suspension information. NO DATA LOGGING SYSTEMS ARE PERMITTED. Data logging also includes the use of onboard cameras that show any part/s of the inside of the drivers compartment including gauges and instruments; this is not permitted. Data logging is the collection, storage or transmission of data on the performance of a vehicle by means of a combination of electronic memory and / or a series of sensors and looms or GPS sensors.

No data may be downloaded on a software program, for viewing on any form of display. Nor may any information on the vehicles performance have any Driver instrumentation connected to it, nor may any track display of information be given to the Driver. On board timing is allowed providing it produces a time for a complete lap. GPS is not allowed, and data cannot be downloaded to a lap top or any similar device. The only other timing information allowed will be by means of the bulletins issued by the official Championship timing company.

- 5.10.5 RADIOS: The use of individual competitors' one or two way radio systems at any time for any reason in prohibited. Radio wiring looms are not permitted within a Legends Car at any race for any reason. Only an SMRC approved one-way RACECEIVER system must be installed, which is under the control of the Clerk of the Course.
- 5.10.6 TRACTION CONTROL DEVICES: No electronic or computerised wheel spin/traction control device(s) are permitted.

5.11 **BRAKES:**

5.11.1 Any of the brake parts that are attached to the rear axle or the spindles (front stub axles) must remain stock, within the stock dimensions, steel thickness, location and configurations as supplied by 600 Racing. The car must have operational brakes on all four wheels and must lock up all four wheels during inspections (Brake lines may not be plugged or completely shut off). Any type of cooling duct to the brakes is prohibited. The right or left side brake pedal may be removed. Any brake pads or shoes are permitted. Steel brake lines/'cupro nickel lines' may be substituted for steel-braided brake lines and re-routed to give greater protection. No rubber or copper brake lines are permitted.

The new Wilwood brake system may also be used when officially approved, supplied by 600 Racing and must carry the INEX logo. Approval will be notified by technical bulletin.

Brake Rotors/Brake Discs: Only steel discs (not drilled or reduced in diameter) are permitted on the front. The minimum permitted thickness of the disc is 8mm wide. Brake Drums: Only drums (not drilled or lightened) are permitted on the rear, as supplied by 600 Racing. The minimum weight of the brake drum is 10.0lbs (ten pounds). Intentional metal removal of the brake drum for lightening purposes is illegal. Brake Master Cylinder: The brake master cylinder must remain stock, within the stock dimensions, location and configurations as supplied by 600 Racing/approved SMRC supplier. The brake master cylinder must remain on the engine side of the firewall. Only aftermarket master cylinders to the exact dimensions and configurations supplied by 600 Racing are permitted.

Brake Proportion Valves: Any number of aftermarket brake proportion valves for the brakes are permitted, but complete elimination of the brake at any wheel is prohibited.

5.12 **WHEELS / STEERING:**

WHEELS: Only 600 Racing/SMRC approved supplier supplied steel wheels that have a 13" diameter, a 7" width and the offset of only 2¾" to within a +/- variance of 1/8" (2 5/8" to 2 7/8") is permitted. The minimum weight of a tyre and wheel must be at least 12.2 kg without additional steel, lead or wheel weights. All wheel weights must be the 'Stick on self adhesive type' only and be covered with duct or metal tape. Wheel weights must be external and not added inside the tyre. Bleeder or relief valves are not permitted in the wheels. Should a new wheel be introduced it must carry the INEX logo and be supplied by 600 Racing / SMRC approved supplier.

5.12.2 RACK and PINION STEERING:

Only the rack and pinion steering box as supplied and stamped '600 Racing' or 'Mid-State Machine' is permitted. Any other marked or unmarked steering box is not permitted. Two additional gussets are permitted to the steering rack mounting plate (See Appendix 6.5 – Technical Diagrams). New improved part available from 600 Racing 1/4inch thick plate.

- 5.12.3 BUMP STEER: Adjustments for bump steer settings will only be permitted by placing spacers above or below the track rod ends. No other modifications to change bump steer is permitted (i.e. altering position of steering rack or pick-up points on the spindles).
- 5.12.4 STEERING COLUMN: The steering column may be modified for driver comfort or safety; the universal joints may be upgraded and the final bearing (on the dash panel support bar) and its' position can be changed. The steering column bearing and its' stock or 600 Racing needle bearing bush in the lower firewall, must remain in it's stock and currently supplied position. No shortening of threads is permitted if a rod end(s) type bearing(s) is/are used. Changing the spline in the steering rack is not permitted. A hose clamp is mandatory on the steering column in the engine compartment directly against the firewall (see Appendix 6.5). The scrutineers decision will be final on the safety of any upgraded or standard steering linkage. No steering quickeners are permitted, without special written permission from 600 Racing. The European collapsible column is acceptable supplied by 600 Racing.
- 5.12.5 STEERING WHEELS: Custom steering wheels are permitted, the scrutineers decision on their safety will be final; all steering wheels have to be on steel quick release hubs.

5.13 **TYRES**:

5.13.1 The tyre must be a SMRC approved 205/60R13 Federal Mogal Tyre. Tyres may not be soaked, softened, siped (razor cuts), grooved or re-capped (remoulded). No tyre at any time will be softer than 58 points on the durometer. Tyre warmers and any other means of artificially warming tyres are prohibited.

At all times during an event the tread depth must not be less than 1.6 mm over at least 125mm of the tread width pattern

It is prohibited to use traction compounds or any substance that might alter the physical properties of a tyre as supplied by the manufacturer. Tyre cleaners and shiners, tyre softeners, track adhesives, brake fluid, diesel fuel, etc will not be permitted on tyres.

The use of tyre heating/heat retention devices, tyre treatments and compounds is prohibited.

5.14 **WEIGHTS:**

- 5.14.1 The minimum weight is 610 kgs when weighed with the driver and in full racing condition after any practice or race. The Eligibility Scrutineer will designate the scales to be used for any post race checks and they will be deemed to be the Championship scales.
- 5.14.2 WEIGHT SAVING MEASURES: Lightening of 'Stock' components by shaving, milling, drilling or any other method is illegal. Any item on a Legends Car that is used (other than what is mentioned in the rules) as a weight saving method is considered illegal. All non-stock aluminium, titanium, stainless steel components are considered illegal.
- 5.14.3 BALLAST: A maximum of eight blocks of lead are permitted. The blocks may be no larger that 12" x 1.5" x 2.5" which will weigh no more than 20 lbs and the stacking of blocks is illegal. Two blocks of lead may not be in contact with each other. All lead must be clearly visible with neon paint or tape wrapping and marked with the car number. Ballast may not be added by any other method, including steel shot or any other material in frame rails, bumpers, nerf bars or any other component. Blocks must be directly bolted through the oblong frame rails only using two 3/8" or equivalent bolts & lock nuts; blocks or any ballast may not be placed anywhere inside the drivers compartment. The Scrutineer's decision will be final on the safe mounting of ballast blocks. The provisions of Motorsport UK regulation J5.15 refers as a minimum.

5.15 **FUEL TANK/FUEL:**

- 5.15.1 FUEL: Only unleaded fuel to BSEN228 or BS7800 as defined in the Motorsport UK yearbook Section B is permitted, i.e. as available from roadside filling stations. The Eligibility Scrutineer may require any competitor to exchange fuel with any other competitor or to use fuel to the above specifications supplied by the Eligibility Scrutineer. When available, fuel testing will be carried out. A minimum of 3 litres of fuel must be present at the end of any practice or race for fuel sampling purposes. The Organisers reserve the right to introduce a control fuel which will be publicised by competitor bulletin during the season.
- 5.15.2 FUEL ADDITIVES: No additives are permitted.

5.15.3 FUEL CELL: Any INEX approved fuel cell (plastic or metal) as supplied by 600 Racing/approved SMRC supplier must be used in it's stock form & location — foam is mandatory in all fuel cells as supplied by 600 Racing/approved SMRC supplier (cars are not permitted on track without the foam in place). Fuel cell cap gaskets must be in place and kept in good condition. The stock as originally supplied method of holding the fuel cell line in place cannot be modified in any way. Fuel cooling devices are not permitted.

Any plastic fuel cell will be fitted with a underside stone guard (This can be aluminium). This additional plate (stone guard) as tank protection is mandatory.

Fuel not to be stored below ambient temperature in the car. All fuel cell caps must be clearly marked with the cars race number. Large plastic cap fuel tanks are no longer permitted.

- 5.15.4 FUEL FILTER: Aftermarket fuel filters may be used. No glass fuel filters will be permitted.
- 5.15.5 FUEL LINES and PUMP: Fuel lines must not be routed through the driver's compartment; all fuel lines must be flexible steel braided pipe or cupro nickel pipe, suitably mounted to prevent chafing. Only one 'stock' fuel pump as supplied by 600 Racing/approved SMRC supplier is permitted (LC955X00X013) The ID of the fuel pipe must remain the same as the original supplied by 600 Racing fuel pipe. Fuel lines may not be attached to or routed with any electrical wires. The fuel pump must be the standard pump OEM as supplied by 600 Racing/approved SMRC supplier (A 3psi pump only).
- 5.15.6 FUEL SHUT-OFF VALVE/FUEL REGULATOR: Aftermarket fuel shut-off valves and fuel regulators are permitted.

5.16 **SILENCING**:

5.16.1 EXHAUST SYSTEM: - A 'stock' system only is permitted.

The header (manifold pipes), collector, down pipe and silencer box must be as supplied by 600 Racing. The internal and external components of any of the stock exhaust system pipes or silencer (LC1009, 1010, 1012, LC105X00X501 (1)(2)(3)(4) cannot be altered in any way. Header wrapping tape is permitted. The silencer must be the current production and supplied by 600 Racing. The only official permitted collector will be the current part supplied by 600 Racing which will be stamped with 600 Racing identification (LC105X00X521) or a substitute part supplied by Derek Hales Ltd. Due to the dimensions of the exit pipe, it is a requirement that the pipe to the silencer is inserted inside the collector exit. The collector exit may be "slotted" to allow a gas tight joint.

The provisions of the Current Motorsport UK Yearbook Section J5.16 apply.

Collector Position – the centre of the weld of the collector (where the four manifold pipes go into one chamber) shall be positioned between 40mm and 100mm forward of the firewall bulkhead.

Maximum OD of any manifold pipe is 38.5mm, maximum OD of the down pipe (Collector to silencer) is 44.75mm. Silencer as approved and supplied by 600 Racing only.

Stainless steel pipes, silencer, and manifold as supplied by 600 Racing/approved SMRC supplier are permitted

5.16.2 MUFFLING/ EXHAUST SILENCING: Silencing will be in accordance with Motorsport UK regulations J5.17 and 5.18. Section B. Measurement will be made at 0.5m from the end of the exhaust pipe with a microphone at an angle of 45 degrees with a maximum permitted level of 108db.

5.17 **NUMBERS and CHAMPIONSHIP DECALS:**

- 5.17.1 All cars must be identified by numbers complying with GR. J.4.1. displayed in a position acceptable to the Timekeepers.
- 5.17.2 The following are reserved area requirements for Championship Decals:

MAIN CHAMPIONSHIP SPONSOR: As a minimum the area immediately above the windscreen (18" x 6") 46 x 15 cm is reserved.

OTHER SPONSOR: Lower rear of back wing on both sides (decal measuring 15 sq. inches maximum).

SUBSIDIARY CHAMPIONSHIP SPONSOR: A space for one decal on both sides of the car for each subsidiary sponsor (decals each measuring 20sq. inches maximum and not exceeding 6" in length).

LEGENDS CAR LOGO: A space for one 5½" or 15 cm (min) logo on either side of the car in front of the rear wheel arch and immediately above the rear wheel arch line and immediately above the rear nerf bars uprights.

SMRC LOGO: One logo on the R/H/S of the engine panel, just below the bonnet; this panel is just in front of the door.

ON THE DRIVERS RACE SUIT: MAIN CHAMPIONSHIP SPONSOR: A patch not exceeding 8 sq. inches, on the upper chest immediately below the neck line.

OTHER SPONSOR: (If different from the main championship sponsor) A patch not exceeding 8 sq. inches on the upper chest immediately below the neck line, second only in prominence to that of the main championship sponsor.

LEGENDS CARS: A patch not exceeding 8 sq. inches on the upper front body.

5.17.3 SMRC will supply Championship Decals but number decals are the responsibility of the registered driver.

6. APPENDICES:

6.1 RACE ORGANISING CLUBS & CONTACTS:

Championship Organiser: SMRC, c/o Knockhill Racing Circuit, Nr. Dunfermline, Fife, KY12 9TF Tel. 07907 293098 E-mail. info@smrc.co.uk

Eligibility Scrutineer: Gordon Hay 7 Kirkfield, Eccles, Kelso, Roxburghshire, TD5 7QR Tel. 07740 243100 E-mail. gordonehay@hotmail.co.uk

600 Racing – Phil Cooper 600 Racing (UK) Ltd., PO Box 209, Cranleigh, Surrey, GU6 8PT Tel. 07983 596607 E-mail. phil.600@btinternet.com

Transponders – SMART Timing Tel. 01896 752447

6.2 **COMMERCIAL UNDERTAKINGS:**

The following Commercial Undertakings are not subject to the Judicial procedures of either the Championship Stewards and/or Motorsport UK/MSC.

6.2.1 Enquiries concerning the commercial aspects of the series should be addressed to the Championship Co-ordinator or SMRC.

The Championship title and associated logo styles may only be used with prior written approval of the Scottish Motor Racing Club.

Competitors are advised that, unless requested otherwise, their information will be stored in a computer retrieval system and may be used for publicity purposes.

Entry into the Championship/series is conditional upon each competitor:

- i) Providing free of charge to the Organisers advertising places on their cars and clothing as specified.
- ii) Accepting without reservation or recourse the surrender of his/her rights (if any) for TV filming and broadcast of footage collated during the Championship, which may be used at the Championship Organisers, Sponsors and Promoters discretion.
- iii) Complying with the Organisers and Sponsors requirements on podium procedures, including a requirement to wear Championship Sponsors publicity material in preference to the competitor's own sponsor.
- iv) Co-operating with requests for publicity sessions throughout the season.
- 6.2.2 The use of the Legends Cars trademark is reserved for Competition Legend Cars, drivers and mechanics overalls and competition vehicles only. The trademark may not be used on any items offered for sale or used outside of the applications outlined above without the express written permission of 600 Racing.

6.2.3 Space will be allocated to competitors by SMRC within the area provided for Legends Cars by the organising club or circuit. The area provided to each competitor will be in accordance with a layout plan published in advance of the race meeting by SMRC or as directed by SMRC on the day. All Legends Cars must park and be kept in this area when not racing and should not be taken elsewhere to be displayed or worked upon without the permission of the SMRC official in charge of the Legends paddock area. No other cars are permitted in the Legends Cars paddock area. Failure to adhere to this condition may result in the withholding of points and prizes.

6.3 TRADE SUPPORT VEHICLE DECALS & OVERALL PATCHES:

- 6.3.1 Trade Support Vehicle Decals & Overall Patches No colour restrictions are applied. Competitors are encouraged to produce imaginative and distinctive colour schemes that will add to the spectacle of Legends Cars racing so long as these are well maintained and cars presented at race circuits to a standard acceptable to 600 Racing/SMRC.
- 6.3.2 Competitors may display any sponsors names, graphics or trademarks except those that are of companies, organisations or products in competition to the main or subsidiary sponsors of the Championship which shall not be displayed on the car in any manner.
- 6.3.3 The display of the competitors own graphics, sponsors names or trademarks must be within the reasonable boundaries of good taste for which 600 Racing/SMRC will be the final arbiter. The display of tobacco advertising on anything associated with Legends Cars is prohibited.
- 6.3.4 The competitors will be deemed to have undertaken responsibility for the display of the obligatory Championship Decals, outlined in Section 5.17, by registering for this Championship. Failure to comply with these requirements may lead to ineligibility and consequences under Section 4 of these Championship Regulations.

6.4 **PROMOTIONAL ACTIVITIES:**

- 6.4.1 The Scottish Motor Racing Club has exclusive broadcast, cable, satellite, video and rights to all other mediums to film and record the participation of the Driver, Entrant, Sponsor, and any other team members in the events and activities throughout the series and to licence, assign or otherwise deal with such rights and/or fill and recording.
- 6.4.2 Drivers and Teams will hold themselves available to support any 'on-circuit' promotional activity for which the organising club and/or the Championship Sponsor and/or SMRC have given reasonable advance notice.
- 6.4.3 In consideration of entering into any event sanctioned by SMRC/600 Racing, car owners, sponsors, drivers, pit-crews or agents, agree to permit SMRC and its assigned, the use of names and pictures and pictures of the car for advertising and publicity both before and after any event, and to relinquish all rights to any photographs or video recordings taken in conjunction with any event and give their permission to publish or sell the same.

6.5 PARTS LIST / DIAGRAMS

PARTS LIST:

All parts below should carry a 600 Racing silver security sticker at all times.

They should carry a security sticker when being replaced.

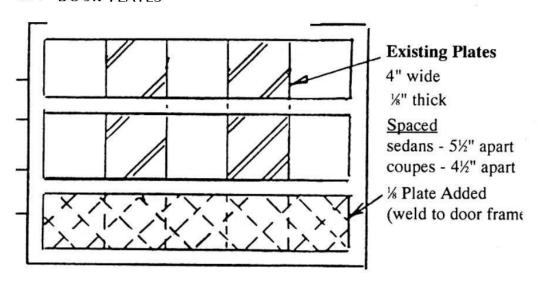
It is envisaged that it will be mandatory for all these parts to carry a security sticker.

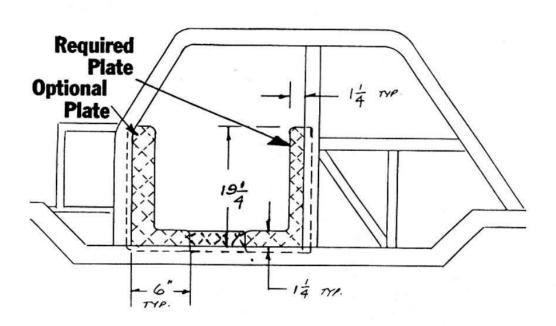
LC105X00X313 Cil Cooler 3-Pass Only LC1060 Heat Shield/Coil Mount LC1101 Rear Prop Shaft Short LC1101 LC110E00X002 LC110M00X0001 Legends Chassis 34 Coupe LC110X00X001 Chassis Front Clip LC110X00X120 LC110X00X121 Rear Bumper Painted – 600 Racing LC110X00X151 LC110X00X152 Nerf Upright PC – Left Short LC110X00X153 Nerf Upright PC – Long LC110X00X154 LC110X00X155 Nerf Bar Coupe – Left LC110X00X155 Nerf Bar Sedan – Right LC110X00X156 Nerf Bar Sedan – Right LC110X00X251 LC110X00X251 LC110X00X251 LC110X00X251 LC110X00X254 LC110X00X254 LC110X00X254 LC115X00X021 Running Board Left LC115X00X021 Running Board Right LC120A01A040 LC120A01A040 LC120A1A020 LC120A1A020 LC120B1A020 LC120B1A020 LC120B21A020 LC120B22A020 LC120B22A020 LC120E01A040 LC120E01A040 LC120E01A040 LC120E01A040 LC120E01A040 LC120E01A040 LC120E01A040 LC120B01A040 LC120B22A020 LC120B01A040 LC120B22A020 LC120B01A040 LC120B24A020 LC120B24A040 LC120B24A040 LC120B24A040 LC120B24A040 LC120B24A040 LC120B24A040 LC120B24A040 LC120B24A040 LC120B2	LC1012 LC1014 LC1022 LC1022A LC1056 LC1057 LC105X00X100 LC105X00X105 LC105X00X110 LC105X00X206 LC105X00X207 LC105X00X208 LC105X00X213 LC105X00X215 LC105X00X217 LC105X00X300 LC105X00X300 LC105X00X303 LC105X00X304 LC105X00X311	Exhaust Can Reverse Gear Box Reverse Gearbox Bracket Top Reverse Gearbox Bracket Bottom Mocal Oil Cooler Fibreglass Dash Air Duct Ignition Coil Mount Bumper Air Scoop F/Glass Fender Scoop Air Duct F/Glass Engine Air Duct Lower Alum Chevy Right Side Motor Mount AZ-D Left Side Motor Mount Ignition Coil Mounting Plate Ignition D Box Red Ignition Coils Inex Approved Sprocket Adapter Setrab 910-8 Oil Cooler Oil Cooler Bracket Oil Cooler Fan Oil Cooler 3 Pass System 9" Fan Only
LC1060 LC1100 Rear Prop Shaft Short LC1101 Front Prop Shaft Long LC110E00X002 LC110X00X000 LC110X00X000 LC110X00X001 LC110X00X120 LC110X00X121 Rear Bumper Painted — 600 Racing LC110X00X151 LC110X00X152 LC110X00X152 LC110X00X153 LC110X00X153 LC110X00X154 LC110X00X155 LC110X00X156 LC110X00X250 LC110X00X250 LC110X00X251 LC110X00X251 LC110X00X251 LC110X00X251 LC110X00X254 LC110X00X254 LC110X00X254 LC110X00X254 LC110X00X254 LC110X00X254 LC110X00X250 LC120A01A040 LC120A01A040 LC120A1A020 LC120A1A020 LC120A1A020 LC120A1A020 LC120A21A020 LC120B21A020 LC120B21A020 LC120B22A020 LC120E01A040 LC120E01A040 LC120E01A040 LC120E01A040 LC120E01A040 LC120E01A040 LC120E01A040 LC120E01A040 LC120E01A040 LC120E01A031 LC120E01A040 LC120E01A031 LC120E01A040 LC120E01A040 LC120E01A040 LC120E01A040 LC120E01A031 LC120E01A040 LC120E01A040 LC120E01A031 LC120E01A040 LC120E01A031 LC120E01A040 LC120E01A040 LC120E01A031 LC120E01A040 LC120E01A040 LC120E01A031 LC120E01A040 LC120E01A040 LC120E01A031 LC120E01A040 LC120E01A031 LC120E01A040 LC120E01A040 LC120E01A031 LC120E01A040 LC		•
LC1100 LC1101 LC1101 LC1101 LC1101 LC11000X002 LC110M00X001 Legends Chassis 34 Coupe LC110X00X000 Chassis Front Clip LC110X00X120 LC110X00X120 LC110X00X121 LC110X00X150 LC110X00X151 LC110X00X152 LC110X00X152 LC110X00X153 Nerf Upright PC - Left Short LC110X00X154 LC110X00X155 LC110X00X155 LC110X00X155 LC110X00X251 LC110X00X250 LC110X00X251 LOwer 2/3 Steering Column assembly LC110X00X251 LOwer 2/3 Steering Column Shaft Steering Rack LC110X00X251 LOwer 2/3 Steering Column assembly LC110X00X261 LC120X00X261 LC120X00X261 LC120X0X261 LC120X0X26		
LC1101 Front Prop Shaft Long LC110E00X002 K Chassis 34 Coupe Lc110X00X001 Legends Chassis Sedan LC110X00X001 Chassis Front Clip LC110X00X120 Front Bumper Painted – 600 Racing LC110X00X121 Rear Bumper Painted – 600 Racing LC110X00X150 Nerf Upright PC – Left Short LC110X00X151 Nerf Upright PC – Long LC110X00X152 Nerf Bar Coupe – Left LC110X00X153 Nerf Bar Coupe – Left LC110X00X154 Nerf Bar Coupe – Right LC110X00X155 Nerf Bar Sedan – Left LC110X00X256 Nerf Bar Sedan – Right LC110X00X251 Lower 2/3 Steering Column assembly LC110X00X254 LC110X00X254 Upper Steering Column Shaft LC110X00X254 Running Board Left LC115X00X021 Running Board Right LC120A01A040 Hood 37 Chevy LC120A01A040 Hood 37 Chevy LC120A11A020 Fender Left Front 37 White LC120A21A020 Fender Left Front 37 Chevy White LC120B12A020 Fender Left Front 37 Ford White LC120B12A020 Fender Left Front 37 Ford White LC120B22A020 Fender Left Rear White LC120B22A020 Fender Right Rear White LC120B20A000 Body 37 Ford SD Right White Fender Left Front 37 Ford White LC120B22A020 Fender Right Rear White LC120B20A000 Body 37 Ford SD Right White Fender Left Rear White LC120B20A000 Body 37 Ford SD Right White Fender Right Rear White LC120B20A000 Body 37 Ford SD Right White Fender Right Rear White LC120B20A000 Body 37 Ford SD Right White Fender Right Rear White LC120B20A000 Body 37 Ford SD Right White Fender Right Rear White LC120B20A000 Body 34 Ford CP Comp White LC120E01A030 Crill Nose 34 Ford White LC120E01A030 Crill Nose 34 Ford White LC120E01A030 Crill 34 Ford Painted LC120E01A040 Desk Lid-34 Ford CP-White		
LC110E00X002 LC110M00X001 LC110X00X001 LC110X00X001 LC110X00X012 CC10X00X120 LC110X00X121 Rear Bumper Painted – 600 Racing LC110X00X150 LC110X00X151 LC110X00X151 LC110X00X152 LC110X00X153 LC110X00X154 LC110X00X155 LC110X00X155 LC110X00X155 LC110X00X256 LC110X00X250 LC110X00X251 LC110X00X251 LC110X00X251 LC110X00X254 LC110X00X255 LC110X00X254 LC110X00X255 LC110X00X254 LC110X00X255 LC110X00X254 LC110X00X255 LC110X00X254 LC110X00X255 LC110X00X254		
LC110M00X001 LC110X00X000 LC110X00X001 Chassis Front Clip CC110X00X120 Front Bumper Painted – 600 Racing Rear Bumper Painted – 600 Racing Nerf Upright PC – Left Short Nerf Upright PC – Long Nerf Bar Coupe – Left Nerf Bar Coupe – Left Nerf Bar Coupe – Right Nerf Bar Sedan – Left Nerf Bar Sedan – Right Steering Column Assembly LC110X00X156 LC110X00X251 LC110X00X251 LC110X00X254 LC110X00X254 LC110X00X254 LC110X00X254 LC110X00X261 LC115X00X021 Running Board Left Running Board Left Running Board Right LC120A01A040 LC120A01X031 Grill 37 Chevy Painted LC120A1A020 Body 37 Chevy Sedan Left Fender Left Front 37 White LC120B10A000 Body 37 Ford SD Left White LC120B11A020 Fender Right Front 37 Ford White LC120B20A000 Body 37 Ford SD Right White Fender Left Rear White LC120B22A020 LC120B22A020 Fender Right Front 37 Ford Fender		
LC110X00X011 LC110X00X120 LC110X00X121 Rear Bumper Painted – 600 Racing Rear Bumper Painted – 600 Racing Nerf Upright PC – Left Short Nerf Upright PC – Left Nerf Bar Coupe – Left Nerf Bar Coupe – Right Nerf Bar Sedan – Left Nerf Bar Sedan – Left Nerf Bar Sedan – Left Nerf Bar Sedan – Right Steering Column Assembly LC110X00X250 LC110X00X251 LOwer 2/3 Steering Column Shaft Steering Rack LC115X00X021 Running Board Left Running Board Right Hood 37 Chevy LC120A01A040 LC120A01A040 LC120A01A040 LC120A1A020 Fender Left Front 37 White LC120A21A020 Body 37 Chevy Sedan Left Fender Left Front 37 Chevy White LC120B10A000 Body 37 Ford White LC120B10A000 Body 37 Ford SD Left White Fender Left Rear White LC120B12A020 Fender Right Front 37 Ford White Fender Left Rear White LC120B22A020 LC120B22A020 LC120C02A010 CREAT Bumper Painted – 600 Racing Rear Bumper Painted – 600 Racing Nerf Upright PC – Left Short Nerf Upright PC – Left Sho	LC110M00X001	
LC110X00X120 LC110X00X121 Rear Bumper Painted – 600 Racing Nerf Upright PC – Left Short Nerf Upright PC – Right Short Nerf Upright PC – Long Rear Bumper Painted – 600 Racing Nerf Upright PC – Left Short Nerf Upright PC – Left Short Nerf Upright PC – Long Rear Bumper Painted – 600 Racing Nerf Upright PC – Left Short Nerf Upright PC – Long Nerf Bar Coupe – Left Nerf Bar Coupe – Right Nerf Bar Sedan – Left Nerf Bar Sedan – Right Steering Column Assembly LC110X00X250 LC110X00X251 Lower 2/3 Steering Column assembly LC110X00X254 Upper Steering Column Shaft Steering Rack Running Board Left Running Board Right Hood 37 Chevy Rear Bumper Painted – 600 Racing Nerf Upright PC – Left Short Nerf Upright PC – Long Nerf Upright PC – Left Short Nerf Upright PC – Long Nerf Bar Coupe – Left Nerf Bar Coupe – Right Nerf Bar Coupe – Left Nerf Bar Coupe – Rig	LC110X00X000	
LC110X00X121 LC110X00X150 LC110X00X151 LC110X00X151 LC110X00X152 LC110X00X152 LC110X00X153 Nerf Upright PC - Long Nerf Bar Coupe - Left LC110X00X154 LC110X00X155 LC110X00X155 Nerf Bar Coupe - Right LC110X00X156 Nerf Bar Coupe - Right LC110X00X250 LC110X00X250 LC110X00X251 LC110X00X251 LC110X00X254 LC110X00X254 LC110X00X254 LC110X00X254 LC110X00X251 LC110X00X261 LC115X00X021 Running Board Left LC115X00X021 Running Board Right LC120A01A040 LC120A01A040 LC120A11A020 LC120A11A020 LC120A21A020 Fender Left Front 37 White LC120A20A000 LC120B1A040		
LC110X00X150 LC110X00X151 LC110X00X152 LC110X00X152 LC110X00X153 LC110X00X153 LC110X00X154 LC110X00X155 LC110X00X155 LC110X00X155 LC110X00X155 LC110X00X156 LC110X00X250 LC110X00X250 LC110X00X251 LC110X00X251 LC110X00X254 LC110X00X254 LC110X00X254 LC110X00X254 LC110X00X251 LC115X00X021 Running Board Left LC115X00X022 Running Board Right LC120A01A040 LC120A01A040 LC120A1A020 LC120A1A020 LC120A21A020 LC120B21A020 LC120B21A020 LC120B22A000 LC120B22A000 LC120B22A020 LC120B22A020 LC120B22A020 LC120B22A020 LC120B22A020 LC120B20A000 LC120B22A020 LC120B2A0400 LC120B2A040 LC120B2A0400 LC120B2A0400 LC120B2A0400 LC120B2A0400 LC120B2A0400 LC120B2A0400 LC120B2A0400 LC120B2A0400 LC120B2A0400 LC120B2A040 LC120B2A0400 LC120B2A0400 LC120B2A0400 LC120B2A0400 LC120B2A040 LC120B2A0400 LC120B2A0400 LC120B2A0400 LC120B2A0400 LC120B2A040 LC120B2A0400 LC120B2A040		
LC110X00X152 LC110X00X153 LC110X00X154 LC110X00X155 LC110X00X155 LC110X00X156 LC110X00X250 LC110X00X250 LC110X00X251 LC110X00X251 LC110X00X254 LC110X00X254 LC110X00X261 LC115X00X021 LC115X00X021 LC115X00X022 LC120A01A040 LC120A01A040 LC120A01A040 LC120A11A020 LC120A11A020 LC120A21A020 LC120B21A020 LC120B21A020 LC120B22A020 LC120B22A020 LC120B01A040 LC120		Rear Bumper Painted – 600 Racing
LC110X00X152 LC110X00X153 LC110X00X154 LC110X00X155 LC110X00X155 LC110X00X156 LC110X00X250 LC110X00X250 LC110X00X251 LC110X00X251 LC110X00X254 LC110X00X254 LC110X00X261 LC115X00X021 LC115X00X021 LC115X00X022 LC120A01A040 LC120A01A040 LC120A01A040 LC120A11A020 LC120A11A020 LC120A21A020 LC120B21A020 LC120B21A020 LC120B22A020 LC120B22A020 LC120B01A040 LC120		Norf Upright PC — Left Short
LC110X00X153 LC110X00X154 LC110X00X155 LC110X00X155 LC110X00X156 LC110X00X250 LC110X00X250 LC110X00X251 LC110X00X251 LC110X00X254 LC110X00X261 LC115X00X021 LC115X00X021 Running Board Left LC115X00X022 Running Board Right LC120A01A040 LC120A01A040 LC120A01A000 LC120A11A020 LC120A21A020 LC120A21A020 LC120B10A000 LC120B10A000 LC120B10A000 LC120B12A020 LC120B12A020 LC120B12A020 LC120B12A020 LC120B22A020 LC120B22A020 LC120B22A020 LC120B22A020 LC120E01A030 LC120E01A030 LC120E01A030 LC120E01A040 LC120E01A030 LC120E01A030 LC120E01A040 LC120E01A030 LC120E01A031 LC120E01A040 LC120E01A030 LC120E01A031 LC120E01X031 LC120E02A010 LC120E01X031 LC120E02A010 LC32E01A030 LC120E01A030 LC120E01A030 LC120E01A031 LC120E02A010 LC32E01A031 LC120E02A010 LC32E01A031 LC120E02A010 LC32E01A031 LC32E01A030 LC32E01A031 LC32E01A030 LC32E01A030 LC32E01A031 LC32E01A030 LC32E01A03		Nerf Unright PC – Right Short
LC110X00X154 LC110X00X155 LC110X00X156 LC110X00X250 LC110X00X251 LC110X00X251 LC110X00X251 LC110X00X254 LC110X00X254 LC115X00X021 LC115X00X021 LC115X00X022 Running Board Left LC115X00X022 Running Board Right LC120A01A040 LC120A01A040 LC120A1A020 LC120A1A020 LC120A20A000 LC120A21A020 LC120B10A000 LC120B10A000 LC120B1A020 LC120B12A020 LC120B12A020 LC120B22A020 LC120B22A020 LC120B2A0A000 LC120B21A020 LC120B20A000 LC120B1A040 LC120B2A0400 LC120B2A0400 LC120B2A0400 LC120B2A040 LC120B0A040 LC120B0A040 LC120B0A040 LC120E01A030 LC120E01A030 LC120E01A040 LC120E01A031 LC120E01X031 LC120E02A010 Desk Lid-34 Ford CP-White		Nerf Bar Coupe – Left
LC110X00X156 LC110X00X250 LC110X00X251 LC110X00X251 LC110X00X254 LC110X00X254 LC110X00X261 LC115X00X021 LC115X00X021 LC115X00X022 Running Board Left LC115X00X022 Running Board Right LC120A01A040 LC120A01X031 LC120A10A000 LC120A1A020 LC120A20A000 LC120A20A000 LC120A21A020 LC120B10A000 LC120B10A000 LC120B10A000 LC120B11A020 LC120B10A000 LC120B1A020 LC120B1A040 LC120B1A040 LC120B1A020 LC120B1A040 LC120B1A050 LC120B1A060 LC120B1A060 LC120B1A07 LC120B1A080 LC120B		
LC110X00X250 LC110X00X251 LC110X00X254 LC110X00X254 LC110X00X261 LC115X00X021 LC115X00X021 LC115X00X022 Running Board Left LC115X00X022 Running Board Right LC120A01A040 LC120A01X031 LC120A10A000 LC120A1A020 LC120A1A020 LC120A20A000 LC120A20A000 LC120B1A000 LC120B10A000 LC120B10A000 LC120B10A000 LC120B10A000 LC120B10A000 LC120B10A000 LC120B10A000 LC120B1A020 LC120B1A030 LC120B1A030 LC120E01A030 LC120E01A030 LC120E01A031 LC120E01X031 LC120E02A010 Desk Lid-34 Ford CP-White	LC110X00X155	
LC110X00X251 LC110X00X254 LC110X00X261 LC115X00X021 LC115X00X021 LC115X00X022 Running Board Left LC115X00X022 Running Board Right LC120A01A040 LC120A01X031 LC120A10A000 LC120A1A020 LC120A20A000 LC120A21A020 LC120B10A000 LC120B10A000 LC120B11A020 LC120B1A020 LC120B11A020 LC120B11A020 LC120B11A020 LC120B11A020 LC120B1A020 LC120B11A020 LC120B11A020 LC120B11A020 LC120B11A020 LC120B1A020 LC120B11A020 LC120B11A020 LC120B11A020 LC120B1A040 LC120B20A000 LC120B20A000 LC120B20A000 LC120B20A000 LC120B20A000 LC120B2A020 LC120B20A000 LC120B20A000 LC120B2A020 LC120B2A030 LC120B0A000 LC120B		
LC110X00X254 LC110X00X261 LC115X00X021 LC115X00X022 Running Board Left LC115X00X022 Running Board Right LC120A01A040 LC120A01X031 LC120A10A000 LC120A1A020 LC120A20A000 LC120A20A000 LC120A21A020 LC120B10A000 LC120B10A000 LC120B10A000 LC120B10A000 LC120B1A020 LC120B20A000 LC120B20A000 LC120B20A000 LC120B2A020 LC120B2A030 LC120B2A030 LC120B01A030 LC120B01A030 LC120B01A030 LC120B01A040 LC120B01A031 LC120B01A031 LC120B01A031 LC120B01A030 LC120B01A031 LC120B01A031 LC120B01A030 LC120B01A031 LC120B01A030 LC120B01A031 LC120B01A031 LC120B01A031 LC120B01A031 LC120B01A031 LC120B01A031 LC120B01A030 LC120B01A031 LC120B0		
LC110X00X261 Steering Rack LC115X00X021 Running Board Left LC115X00X022 Running Board Right LC120A01A040 Hood 37 Chevy LC120A01X031 Grill 37 Chevy Painted LC120A10A000 Body 37 Chevy Sedan Left LC120A21A020 Fender Left Front 37 White LC120A21A020 Body 37 Chevy Sedan Right LC120B01A040 Hood 37 Ford White LC120B10A000 Body 37 Ford SD Left White LC120B11A020 Fender Left Front 37 Ford White LC120B12A020 Fender Left Rear White LC120B20A000 Body 37 Ford SD Right White LC120B21A020 Fender Right Front 37 Ford LC120B22A020 Fender Right Front 37 Ford LC120B22A020 Fender Right Fear White LC120E02A010 Deck Lid 37 Chevy LC120E00A000 Body 34 Ford CP Comp White LC120E01A030 Grill Nose 34 Ford White LC120E01A040 Hood 34 Ford Painted LC120E02A010 Desk Lid-34 Ford CP-White		
LC115X00X021 Running Board Left LC115X00X022 Running Board Right LC120A01A040 Hood 37 Chevy LC120A10A000 Body 37 Chevy Painted LC120A11A020 Body 37 Chevy Sedan Left LC120A20A000 Body 37 Chevy Sedan Right LC120A21A020 Fender Right Front 37 Chevy White LC120B01A040 Hood 37 Ford White LC120B1A000 Body 37 Ford SD Left White LC120B1A020 Fender Left Front 37 Ford White LC120B20A000 Body 37 Ford SD Right White LC120B21A020 Fender Right Front 37 Ford LC120B21A020 Fender Right Front 37 Ford LC120B22A020 Fender Right Front 37 Ford LC120B22A020 Fender Right Front 37 Ford LC120E02A010 Deck Lid 37 Chevy LC120E040A000 Body 34 Ford CP Comp White LC120E01A030 Grill Nose 34 Ford White LC120E01A040 Hood 34 Ford White LC120E01X031 Grill 34 Ford Painted LC120E02A010 Desk Lid-34 Ford CP-White		
LC115X00X022 Running Board Right LC120A01A040 Hood 37 Chevy LC120A10A000 Body 37 Chevy Sedan Left LC120A11A020 Fender Left Front 37 White LC120A20A000 Body 37 Chevy Sedan Right LC120A21A020 Fender Right Front 37 Chevy White LC120B01A040 Hood 37 Ford White LC120B10A000 Body 37 Ford SD Left White LC120B11A020 Fender Left Front 37 Ford White LC120B12A020 Fender Left Rear White LC120B20A000 Body 37 Ford SD Right White LC120B21A020 Fender Right Front 37 Ford LC120B22A020 Fender Right Rear White LC120B22A020 Fender Right Rear White LC120E02A010 Deck Lid 37 Chevy LC120E01A030 Grill Nose 34 Ford White LC120E01A040 Hood 34 Ford White LC120E01X031 Grill 34 Ford Painted LC120E02A010 Desk Lid-34 Ford CP-White		
LC120A01A040 Hood 37 Chevy LC120A01X031 Grill 37 Chevy Painted LC120A10A000 Body 37 Chevy Sedan Left LC120A20A000 Fender Left Front 37 White LC120A21A020 Body 37 Chevy Sedan Right LC120B01A040 Hood 37 Ford White LC120B10A000 Body 37 Ford SD Left White LC120B1A020 Fender Left Front 37 Ford White LC120B12A020 Fender Left Rear White LC120B20A000 Body 37 Ford SD Right White LC120B21A020 Fender Right Front 37 Ford LC120B22A020 Fender Right Rear White LC120B22A020 Fender Right Rear White LC120E02A010 Deck Lid 37 Chevy LC120E040A000 Body 34 Ford CP Comp White LC120E01A030 Grill Nose 34 Ford White LC120E01A040 Hood 34 Ford Painted LC120E02A010 Desk Lid-34 Ford CP-White		
LC120A10A000 Body 37 Chevy Sedan Left LC120A11A020 Fender Left Front 37 White LC120A20A000 Body 37 Chevy Sedan Right LC120A21A020 Fender Right Front 37 Chevy White LC120B01A040 Hood 37 Ford White LC120B10A000 Body 37 Ford SD Left White LC120B11A020 Fender Left Front 37 Ford White LC120B20A000 Body 37 Ford SD Right White LC120B21A020 Fender Right Front 37 Ford LC120B22A020 Fender Right Rear White LC120B02A010 Deck Lid 37 Chevy LC120E00A000 Body 34 Ford CP Comp White LC120E01A030 Grill Nose 34 Ford White LC120E01A040 Hood 34 Ford White LC120E01X031 Grill 34 Ford Painted LC120E02A010 Desk Lid-34 Ford CP-White	LC120A01A040	Hood 37 Chevy
LC120A11A020 Fender Left Front 37 White LC120A20A000 Body 37 Chevy Sedan Right LC120A21A020 Fender Right Front 37 Chevy White LC120B01A040 Hood 37 Ford White LC120B10A000 Body 37 Ford SD Left White LC120B11A020 Fender Left Front 37 Ford White LC120B2A020 Fender Left Rear White LC120B21A020 Fender Right Front 37 Ford LC120B22A020 Fender Right Rear White LC120B22A020 Fender Right Rear White LC120E02A010 Deck Lid 37 Chevy LC120E00A000 Body 34 Ford CP Comp White LC120E01A030 Grill Nose 34 Ford White LC120E01A040 Hood 34 Ford White LC120E01X031 Grill 34 Ford Painted LC120E02A010 Desk Lid-34 Ford CP-White		
LC120A20A000 Body 37 Chevy Sedan Right LC120A21A020 Fender Right Front 37 Chevy White LC120B01A040 Hood 37 Ford White LC120B10A000 Body 37 Ford SD Left White LC120B11A020 Fender Left Front 37 Ford White LC120B20A000 Body 37 Ford SD Right White LC120B21A020 Fender Right Front 37 Ford LC120B22A020 Fender Right Rear White LC120C02A010 Deck Lid 37 Chevy LC120E00A000 Body 34 Ford CP Comp White LC120E01A030 Grill Nose 34 Ford White LC120E01A040 Hood 34 Ford White LC120E01X031 Grill 34 Ford Painted LC120E02A010 Desk Lid-34 Ford CP-White		
LC120A21A020 Fender Right Front 37 Chevy White LC120B01A040 Hood 37 Ford White LC120B10A000 Body 37 Ford SD Left White LC120B11A020 Fender Left Front 37 Ford White LC120B20A000 Body 37 Ford SD Right White LC120B21A020 Fender Right Front 37 Ford LC120B22A020 Fender Right Rear White LC120B22A020 Fender Right Rear White LC120C02A010 Deck Lid 37 Chevy LC120E00A000 Body 34 Ford CP Comp White LC120E01A030 Grill Nose 34 Ford White LC120E01A040 Hood 34 Ford White LC120E01X031 Grill 34 Ford Painted LC120E02A010 Desk Lid-34 Ford CP-White		
LC120B01A040 Hood 37 Ford White LC120B10A000 Body 37 Ford SD Left White LC120B11A020 Fender Left Front 37 Ford White LC120B20A000 Body 37 Ford SD Right White LC120B21A020 Fender Right Front 37 Ford LC120B22A020 Fender Right Rear White LC120C02A010 Deck Lid 37 Chevy LC120E00A000 Body 34 Ford CP Comp White LC120E01A030 Grill Nose 34 Ford White LC120E01A040 Hood 34 Ford White LC120E01X031 Grill 34 Ford Painted LC120E02A010 Desk Lid-34 Ford CP-White		
LC120B10A000 Body 37 Ford SD Left White LC120B11A020 Fender Left Front 37 Ford White LC120B12A020 Fender Left Rear White LC120B20A000 Body 37 Ford SD Right White LC120B21A020 Fender Right Front 37 Ford LC120B22A020 Fender Right Rear White LC120C02A010 Deck Lid 37 Chevy LC120E00A000 Body 34 Ford CP Comp White LC120E01A030 Grill Nose 34 Ford White LC120E01A040 Hood 34 Ford White LC120E01X031 Grill 34 Ford Painted LC120E02A010 Desk Lid-34 Ford CP-White		
LC120B11A020 Fender Left Front 37 Ford White LC120B12A020 Fender Left Rear White LC120B20A000 Body 37 Ford SD Right White LC120B21A020 Fender Right Front 37 Ford LC120B22A020 Fender Right Rear White LC120C02A010 Deck Lid 37 Chevy LC120E00A000 Body 34 Ford CP Comp White LC120E01A030 Grill Nose 34 Ford White LC120E01A040 Hood 34 Ford White LC120E01X031 Grill 34 Ford Painted LC120E02A010 Desk Lid-34 Ford CP-White		
LC120B12A020 Fender Left Rear White LC120B20A000 Body 37 Ford SD Right White LC120B21A020 Fender Right Front 37 Ford LC120B22A020 Fender Right Rear White LC120C02A010 Deck Lid 37 Chevy LC120E00A000 Body 34 Ford CP Comp White LC120E01A030 Grill Nose 34 Ford White LC120E01A040 Hood 34 Ford White LC120E01X031 Grill 34 Ford Painted LC120E02A010 Desk Lid-34 Ford CP-White		
LC120B21A020 Fender Right Front 37 Ford LC120B22A020 Fender Right Rear White LC120C02A010 Deck Lid 37 Chevy LC120E00A000 Body 34 Ford CP Comp White LC120E01A030 Grill Nose 34 Ford White LC120E01A040 Hood 34 Ford White LC120E01X031 Grill 34 Ford Painted LC120E02A010 Desk Lid-34 Ford CP-White		
LC120B22A020 Fender Right Rear White LC120C02A010 Deck Lid 37 Chevy LC120E00A000 Body 34 Ford CP Comp White LC120E01A030 Grill Nose 34 Ford White LC120E01A040 Hood 34 Ford White LC120E01X031 Grill 34 Ford Painted LC120E02A010 Desk Lid-34 Ford CP-White	LC120B20A000	Body 37 Ford SD Right White
LC120C02A010 Deck Lid 37 Chevy LC120E00A000 Body 34 Ford CP Comp White LC120E01A030 Grill Nose 34 Ford White LC120E01A040 Hood 34 Ford White LC120E01X031 Grill 34 Ford Painted LC120E02A010 Desk Lid-34 Ford CP-White		
LC120E00A000 Body 34 Ford CP Comp White LC120E01A030 Grill Nose 34 Ford White LC120E01A040 Hood 34 Ford White LC120E01X031 Grill 34 Ford Painted LC120E02A010 Desk Lid-34 Ford CP-White		
LC120E01A030 Grill Nose 34 Ford White LC120E01A040 Hood 34 Ford White LC120E01X031 Grill 34 Ford Painted LC120E02A010 Desk Lid-34 Ford CP-White		Rody 34 Ford CR Comp White
LC120E01A040 Hood 34 Ford White LC120E01X031 Grill 34 Ford Painted LC120E02A010 Desk Lid-34 Ford CP-White		
LC120E01X031 Grill 34 Ford Painted LC120E02A010 Desk Lid-34 Ford CP-White		
LC120E02A010 Desk Lid-34 Ford CP-White		

LC120E12A020 Fender Left Rear 34 Ford LC120E21A020 Fender Front Right 34 Ford LC120E22A020 Fender Rear Right 34 Ford LC120G02A010 Deck Lid 34 Coupe Grill Nose 37 Dodge LC120H01A030 Hood - 37 Dodge White LC120H01A040 Desk Lid - Sedan White LC120M02A010 Fender Bracket AZ-40 40/34F LC120X003440 LC120X00C037 Fender Bracket AZ-H Chevv LC120X00F037 Fender Bracket AZ-1 37 Ford LC125X00X002 Lower A-Arm Left Lower A-Arm Right LC125X00X003 LC125X00X020 RR Panhard Bar 23.5 LC125X00X021 RR Tie Rod Strut Arm 11 Alum" LC125X00X022 RR Rear Trailing Arm 12 Alum" RR Upper Rear Link 6.5 Alum LC125X00X023 LC135X00X100 Bassett Wheel Black **Bassett Wheel Silver** LC135X00X101 LC135X00X102 Chrome Plated Trap Wheel Black Elegant Trap Wheel LC135X00X110 LC140X00X407 R Diff Rich 2.93 W/Spool LC140X02X005 Axel Housing Double Shear LC145X00X007 Brake Caliper Bracket LC145X00X008 Brake Caliper Plate LC490V01X002 Thunder Upper Arm Assembly LC925X00X114 Legends Shock LC925X00X204 Spindle Arm Spindle Base LC925X00X206 LC955X00X013 Fuel Pump 3#

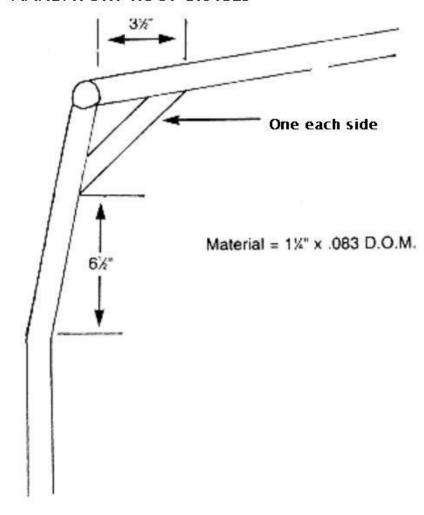
10.1 to 10.9 Diagrams Depicting either mandatory or optional additions to frame or components. Diagram no. 1 or no. 2

10.1 DOOR PLATES

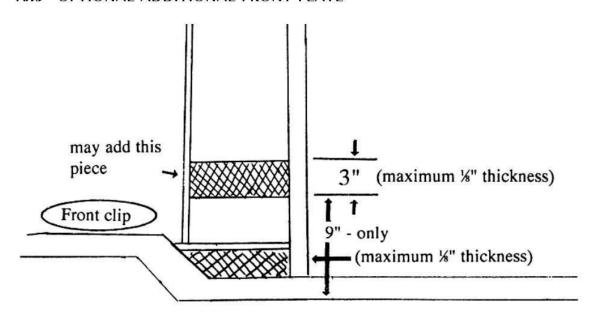


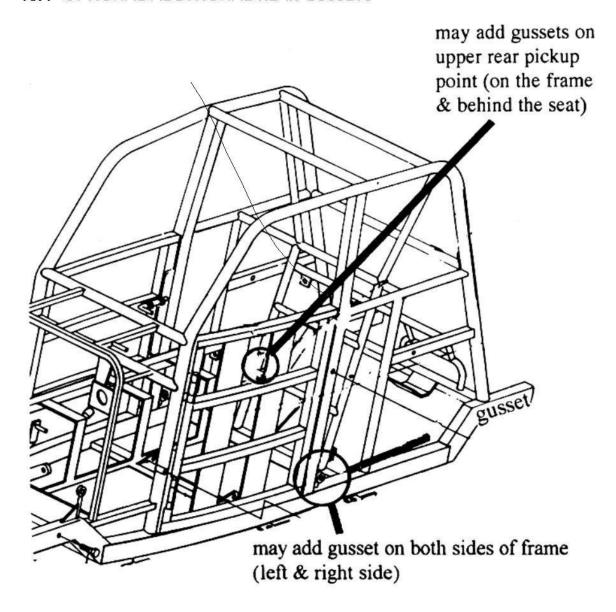


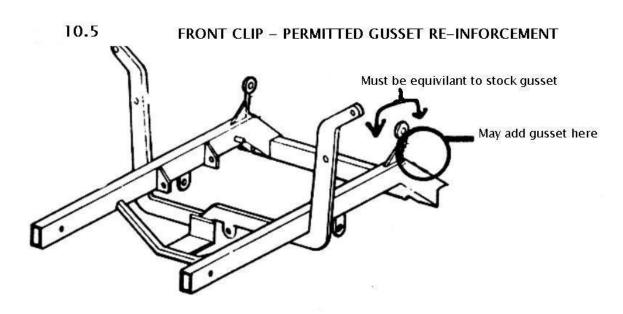
10.2 MANDATORY ROOF BRACES



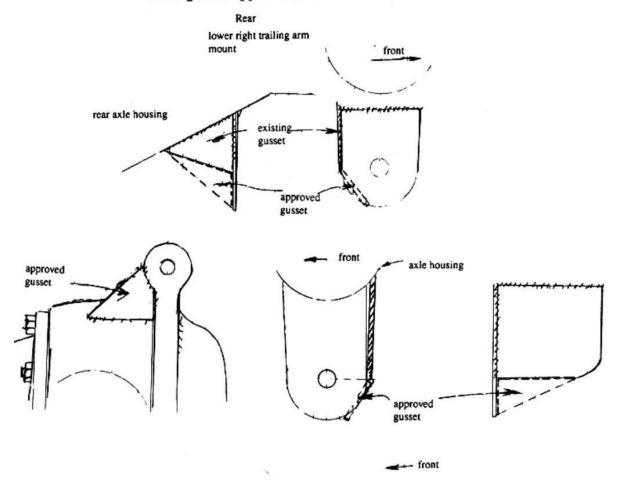
10.3 OPTIONAL ADDITIONAL FRONT PLATE



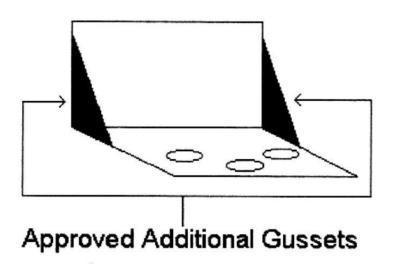




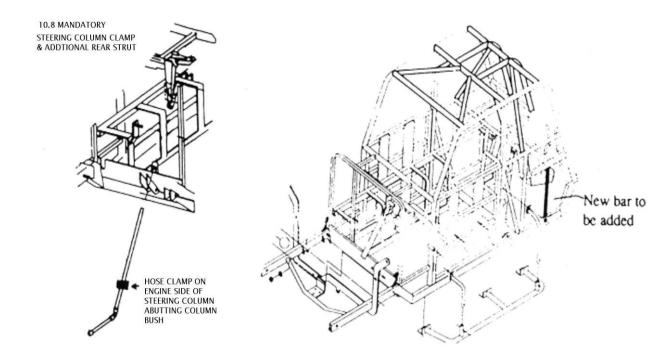
10.6 REAR AXLE Rear gussets approved (Max.1/8" thick)



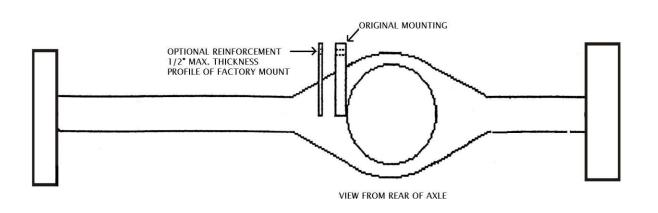
10.7 STEERING RACK PLATE



(1/8" Max. Thickness Gusset)



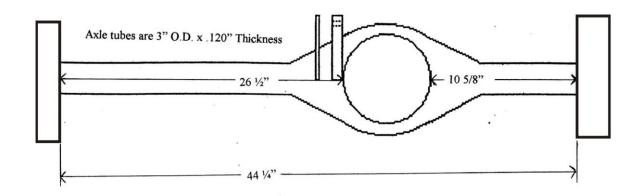
10.9 ADDITIONAL REINFORCEMENT REAR AXLE




FOLLOWING DIAGRAMS ARE STOCK SPECIFICATIONS OF SOME COMPONENTS OF LEGENDS CARS.

LEGENDS & THUNDER ROADSTER REAR END HOUSING

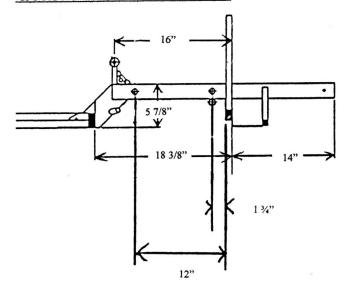
SPECIFICATION FOR INFORMATION ONLY



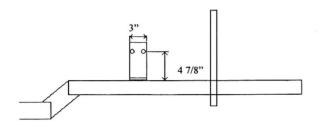
LEGENDS SHOCK TOWER



<u>LEGENDS LEFT SIDE MOTOR MOUNT PICKUP POINTS</u> <u>& FRONT CLIP MEASUREMENTS</u>



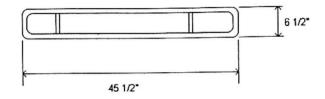
LEGENDS RIGHT SIDE MOTOR MOUNT



NOTE: ALUMINUM MOUNTS OR EXTRA HOLES ARE ILLEGAL

LEGENDS FRONT & REAR BUMPER

(1" STEEL TUBE) (8 lb. MAX. WEIGHT)

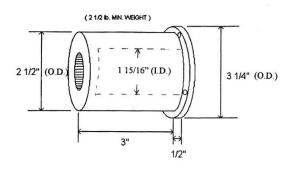


LEGENDS RIGHT & LEFT NERF BARS

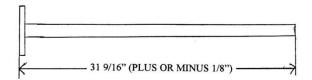
(WEIGHT = 4 lbs. MAX.)

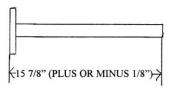


LEGENDS & THUNDER ROADSTER SPROCKET ADAPTER

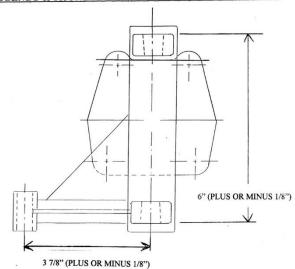


LEGENDS & THUNDER ROADSTER AXLES



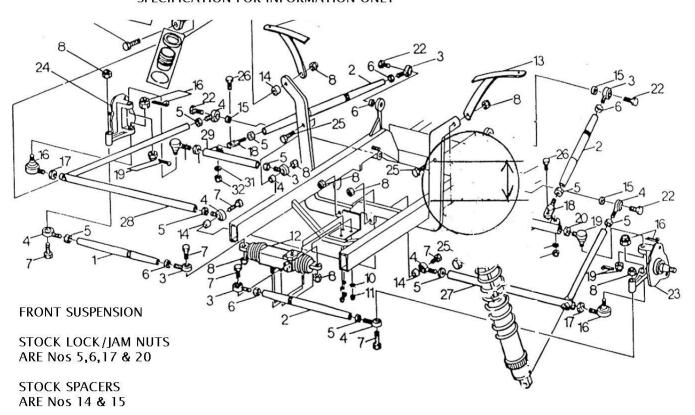


LEGENDS & THUNDER ROADSTER SPINDLE, LEFT&RIGHT



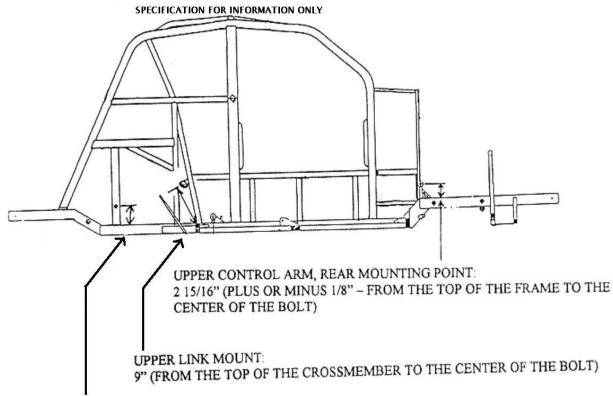
LEGENDS UPPER CONTROLARM FRONT MOUNTING POINT

SPECIFICATION FOR INFORMATION ONLY

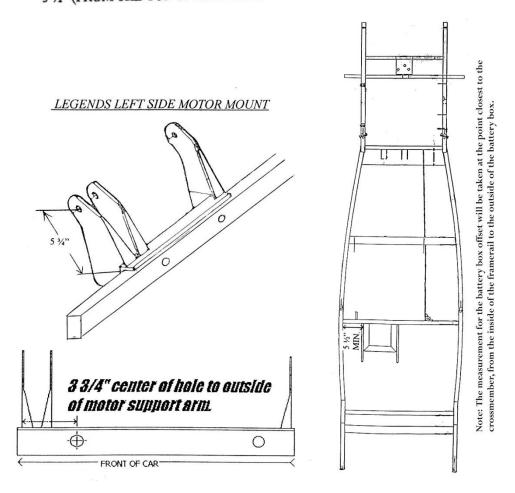


DISTANCE OF PICK-UP POINT TO TOP OF FRAME 3 5/8" +/- 1/8" TO CENTRE LINE OF HOLE

LEGENDS SUSPENSION PICKUP POINTS



PANHARD ROD MOUNT:
3 ½" (FROM THE TOP OF THE CHASSIS TO THE CENTER OF THE BOLT)



STOCK YAMAHA CAMSHAFT

STRESS RELIEVING THE CAMSHAFTS

INEX has approved polishing the shaft of the cam in these areas (for stress relieving purposes only).

You may not alter the cam lobe in any way.

You may not alter the cam lobe in any way. (The sides of the cam lobe must remain untouched, with casting marks on them).

III. OFFICIAL STOCK ENGINE SPECS & TOLERANCES of the Yamaha FJ1200 / XJR1200:

Engine Type:

Air cooled 4-stroke gasoline

Carburetor:

BS36 x 4/Mikuni

Displacement: 1,188 cm3 (max. 1,203 cm3 permitted) 77.0 mm (3.032 in.) with a max. .022 in.

Bore:

overbore permitted.

Stroke:

63.8 mm (2.512 in.)

Compression Ratio: 9.7:1 (max. 10.0:1 permitted)

Starting System: Electric Starter

Cam Shafts:

Intake "A"

35.95 to 36.05 mm (1.415 to 1.419 in.)

min. limit 35.85 mm (1.411 in.)

Intake "B" 28.25 to 28.35 mm (1.112 to 1.116 in.)

min. limit 28.15 mm (1.108 in.)

Exhaust "A" 35.95 to 36.05 mm (1.415 to 1.419 in.)

min. limit 35.85 mm (1.411 in.)

Exhaust "B" 28.25 to 28.35 mm (1.112 to 1.116 in.)

min. limit 28.15 mm (1.108 in.)

DIAGRAM OF CAM SHAFT LOBE



Cam Chain:

Type/# of lobes 79RH2015 (Silent Chain)/156 links Adj. method Automatic (Manual is permitted)

Valves:

Head Diameter:

Intake:

28.9 to 29.1 mm (1.138 to 1.146 in.)

Exhaust:

24.9 to 25.1 mm (0.980 to 0.988 in.)

Stem Outer Diameter:

Intake:

5.475 to 5.490 mm (0.2156 to 0.2161 in.)

min. limit: 5.445 mm (0.1244 in.)

Exham

5.460 to 5.475 mm (0.2150 to 0.2155 in.)

min. limit: 5.430 mm (0.2138 in.)

Guide Inside Diameter:

Intake:

5.500 to 5.512 mm (0.2165 to 0.2170 in.)

max. limit: 5.550 mm (0.219 in.)

Exhaust: 5.500 to 5.512 mm (0.2165 to 0.2170 in.)

max. limit: 5.550 mm (0.2190 in.)

Transmission:

Type:

Constant mesh, 5-speed

Gear Ratio:

1st - 40/14 (2.857) 2nd - 36/18 (2.000)

3rd - 33/21 (1.571)

4th - 31/24 (1.291)

5th - 29/26 (1.115)



34 coupe firewall to lower rear cross bar From the fire wall to rear cross bar 44 in



34 coupe. Rear cross to b- post Rear cross to b-post is 8in



Seat back bar from b-post is 12 in



13in from upper link to petrol tank bar

7.0 **REGISTRATION FORM:**

Competitors are encouraged to register online via the Club website www.smrc.co.uk



CAR Technical Exception (2020)

Ref: CTE-2020-036

Motorsport UK can confirm that the Scottish Motor Racing Club has been granted permission to permit an exception from General Regulations J.5.2.6 and J.5.20.8 in the Championship Regulations for the 2020 Legends Cars Championship.

Date Approved: 19th December 2019

Motorsport UK Signature:

Michael Duncan

Technical Manager

